

## PINNACLE PLAN MEASURES

## **MONTHLY SUMMARY REPORT**

October 2018

## PINNACLE PLAN MEASURES – MONTHLY SUMMARY REPORT –October 2018

The Department of Human Services (DHS) is committed to improving the safety, permanency, and well-being of children served by the child welfare system. Public reporting is critical to ensuring transparency and accountability of the current performance on the measures included in the Pinnacle Plan. The OKDHS Metrics, Baselines, and Targets Agreement -3/7/13 outlines how the outcomes and other indicators are to be measured and reported. Monthly, Quarterly, and Semi-Annual Reports will be made published on the OKDHS Infonet and made available to the public.

Oklahoma is committed to good faith efforts and positive trending toward the goals outlined in the plan. Each monthly report will include four performance areas, comprised of ten specific metric elements. These are: Foster Care Safety, Counts for New Foster Homes and TFC homes, Worker Contacts, and Shelter Usage. The demographics of children served during the reporting period are included in monthly and semi-annual reports as context data. This information is provided to assist in understanding the population being served by the child welfare system.

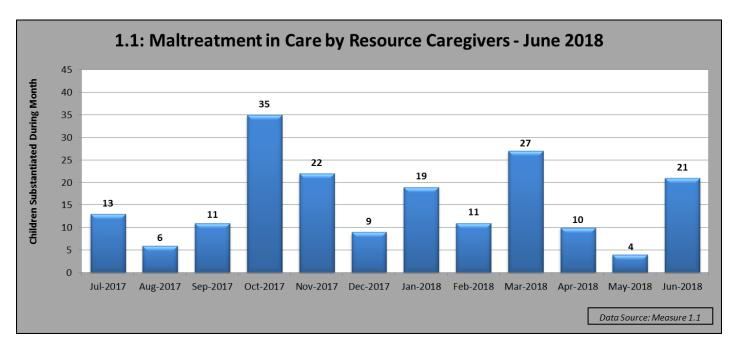
Beginning with the August 2014 Monthly Report, there has been a decrease in the lag time to 30 days from the end of the reporting period to the time that the data is reported on Measure 2 – Resource Homes, Measure 3 – Frequency of Worker Contacts, and Measure 5 – Shelter Use. There will continue to be a 90-day lag time on Measure 1 – Foster Care Safety to allow time for the Program Review Process to be completed.

OKDHS was the first state agency to have a federally approved Statewide Automated Child Welfare Information System (KIDS System) and continually strives for high quality data. The data in this report is subject to change due to ongoing data entry, changes in policy, changes in practice, and changes in definitions, and/or data quality issues that may be discovered through the process.

If you have questions or feedback regarding the Pinnacle Plan, please email us at dhs.childwelfareplan@okdhs.org

Pinna	ıcle		Pinnacle Plan Measures - Monthly Summa	ry Report - (	October 2018			
Meas	ure	Name	Description	Period Ending	М	onthly Count		
					# o	f Victims - June		
Foster Care Safety	1.1	Maltreatment in Care by Resource Caregivers	Of all children in foster care during the reporting period, the number of victims of substantiated or indicated maltreatment (abuse and/or neglect) by foster parent or facility staff member.	6/30/2018		21 Children		
Foster Safe	1.2	Maltreatment in Care by Parents	Of all children in foster care during the reporting period, the number of victims of substantiated or indicated maltreatment (abuse and/or neglect) by a parent.	6/30/2018		9 Children		
					August Total	SFY19 Tot	al to Date	
Resource Homes	2.1	New Family Foster Care Homes	Newly approved Foster Homes	8/31/2018	68	103 Foste	er Homes	
Resc	2.3	New Therapeutic Foster Homes	Newly approved Therapeutic Foster Homes (TFC)	8/31/2018	2	5 TFC	Homes	
					Contacts Made	Contacts Required	% Contacts Made	
Worker Contacts	3.1	Frequency of Worker Contacts	The percentage of the total minimum number of required monthly face-to-face contacts that took place during the reporting period between case workers and children in foster care for at least 1 calendar month during the reporting period.	8/31/2018	7,669	7,899	97.1%	
Worker	3.2	Frequency of Primary Worker Contacts	The percentage of the total minimum number of required monthly face-to-face contacts that took place during the reporting period between primary caseworkers and children in foster care for at least 1 calendar month during the reporting period.	8/31/2018	7,279	7,670	94.9%	
	•				August Total	6 Month To	tal - NIGHTS	
	5.1	Shelter Use Age 0-1 Years	The number of child-nights during the past six months involving children under age 2 years.	8/31/2018	0 Nights 0 Children	0 Ni	ghts	
Shelter Use	5.2	Shelter Use Age 2-5 Years	The number of child-nights during the past six months involving children age 2 years to 5 years.	8/31/2018	0 Nights 0 Children	148 Nights		
Shelto	5.3	Shelter Use Age 6-12 Years	The number of child-nights during the past six months involving children age 6 years to 12 years.	8/31/2018	1000 Nights 60 Children	6,641 Nights		
	5.4	Shelter Use Age 13 and Over	The number of child-nights during the past six months involving children age 13 years or older.	8/31/2018	1527 Nights 90 Children	10,771 Nights		
			The percentage of all Child Welfare Workers that meet caseload standards, are close to meeting workload standards, and are over		% of Workers that Meet Standard	1-20% Above Standard	>20% Above Standard	
spe			workload standards.  (Point in Time as last day of Quarter and Quarterly Total)	Quarterly	62.7%	17.3%	20.0%	
Caseloads	7.1	Worker Caseloads	(,	Report: 7/1/2018-	68.7%	15.2%	16.1%	
ర			Supervisor Ratios - Statewide the number of Child Welfare Workers in respect to the number of supervisors.	9/30/18	% of Supervisors that Meet Standard	1-20% Above Standard	>20% Above Standard	
				89.4%	9.0%	1.6%		
			Demographical Information on Children In Care,		NOTE:** Thi	s is not a Pinr	nacle Plan	
		Context Data	including age and race			mographical I		

Data Source: KIDS Data Page **3** of **16** 

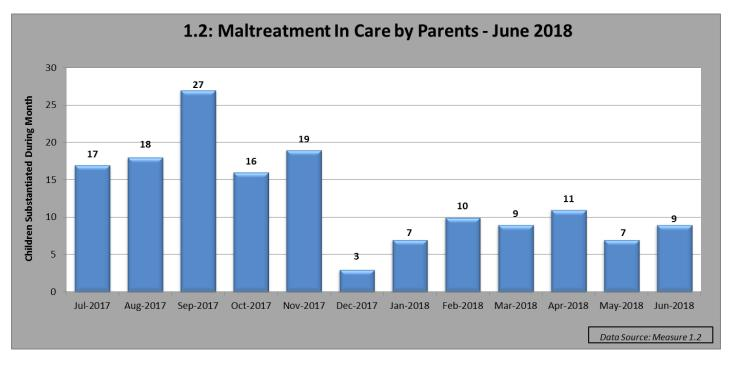


[		Jul-2017	Aug-2017	Sep-2017	Oct-2017	Nov-2017	Dec-2017	Jan-2018	Feb-2018	Mar-2018	Apr-2018	May-2018	Jun-2018
F	# of												
- 1	Substantiations	13	6	11	35	22	9	19	11	27	10	4	21

**Data:** The Maltreatment in Care Measure by Resource Caregiver incorporates a 90-day delay from the time the investigation is complete to the report date. This delay allows for further review which may result in changes in the findings. All substantiations on children in Out of Home Care will go through an automatic Program Review. The data reported reflects substantiations in the month that the investigation was completed and not necessarily in the month that the abuse or neglect occurred. This measure includes all children placed in traditional foster care homes, kinship homes (relative or non-relative), therapeutic foster care homes, group homes, shelters, and residential facilities. This measure also includes children substantiated of maltreatment by the Office of Client Advocacy while placed in institutional settings. Every time a child is a substantiated as a victim, that child will be counted in the monthly reporting. Children who are victimized more than once will be counted in each month their victimization is substantiated. Note: This is different from the federal metric, which counts each child only once, even if a child is victimized more than once in the course of a year.

Comments – Oct 2018: For the month of June 2018 there were a total of 21 substantiations of Maltreatment while in Out of Home Care. These victims were reported in 7 separate referrals for children in foster care and 2 referrals for children in OCA placements. Of the 19 children placed in foster care, 5 children were placed in a CW Kinship/Relative Home, 3 children were placed in a CW Kinship/Non-Relative Home, 10 children were placed in a CW Foster Care Home, and 1 child was placed in a CW Foster Family Care - Supported Home. There were 2 children involved in the 2 referrals for children in OCA placements. Of the 2 children placed in OCA, the 2 children were placed in an OCA-Shelter-OKDHS placement.

Data Source: KIDS Data Page **4** of **16** 

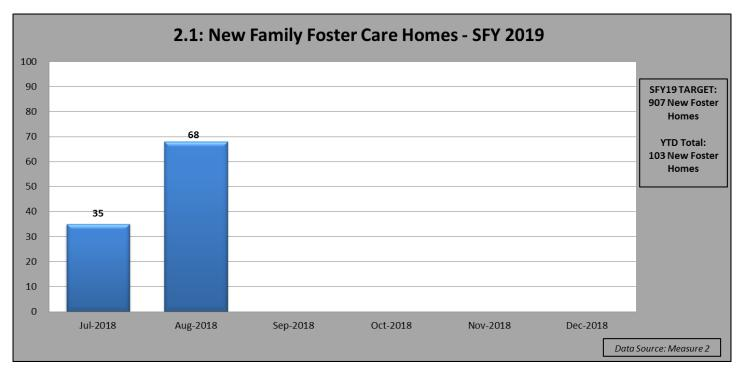


	Jul-2017	Aug-2017	Sep-2017	Oct-2017	Nov-2017	Dec-2017	Jan-2018	Feb-2018	Mar-2018	Apr-2018	May-2018	Jun-2018
# of												
Substantiations	17	18	27	16	19	3	7	10	9	11	7	9

**Data:** The Maltreatment in Care by Parents measure incorporates a 90-day delay from the time the investigation is complete to the report date. This delay allows for further review which may result in changes in the findings. The data reflects substantiations in the month that the investigation was completed and not necessarily in the month that the abuse or neglect occurred.

Beginning with the November 2013 report, every time a child is a victim, that child will be counted. Children who are victimized more than once will be counted in each month their victimization is substantiated. Note: This is different from the federal metric, which counts each child only once, even if a child is victimized more than once in the course of a year. Also, children who are disclosing abuse that occurred prior to coming into DHS custody will not be included in the count of monthly victims.

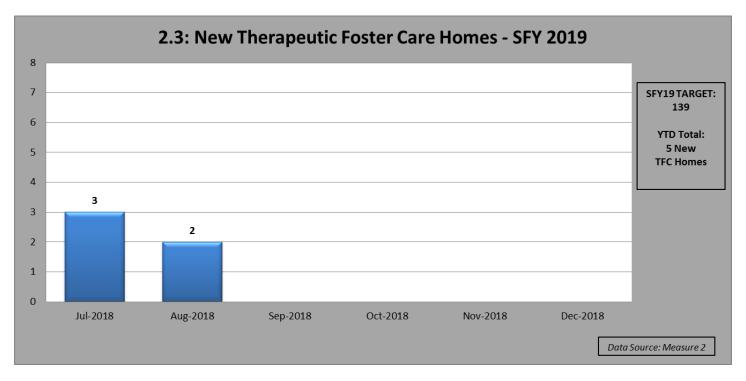
Comments – Oct 2018: For the month of June 2018, there were 9 substantiations of abuse by parents of children in out of home care. These 9 victims were reported in 5 separate referrals. 7 children were placed in Trial Reunification, 1 child was placed in a CW Foster Family Care – Supported Home, and 1 child was placed in a CW Kinship/Relative Home.



	Jul-2018	Aug-2018	Sep-2018	Oct-2018	Nov-2018	Dec-2018	Jan-2019	Feb-2019	Mar-2019	Apr-2019	May-2019	Jun-2019	Total
# of New													
FFC Homes	35	68											103

**Data:** Total Count of New Foster Homes includes all Foster Family Homes and Supported Foster Homes by month that they were opened using the agreed upon criteria. (This does not include Kinship or Tribal Homes.) The target for SFY17 is 1080 new foster homes.

**Comments – Oct 2018:** In August 2018, there were 68 foster homes opened that met the Pinnacle Plan criteria to be counted as new at the time of reporting. As of 8/31/18, there were a total of 103 new homes for SFY19. The Foster Family Care net gain as of 8/31/18 was -56 homes. The Net gain target for SFY19 is 104 homes.

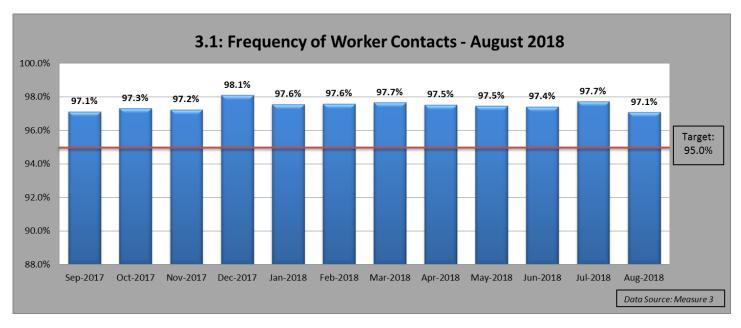


	Jul-2018	Aug-2018	Sep-2018	Oct-2018	Nov-2018	Dec-2018	Jan-2019	Feb-2019	Mar-2019	Apr-2019	May-2019	Jun-2019	Total
# of New													
TFC Homes	3	2											5

**Data:** Total Count of New Therapeutic Foster Homes includes all new TFC Homes, by month that they were opened using the agreed upon criteria. The target for new TFC Homes in SFY17 is 176 new TFC homes.

Comments – Oct 2018: In August 2018, 2 new TFC home opened for a total of 5 new TFC homes in SFY19. The TFC net gain as of 8/31/18 was -30 homes for SFY19. The Net Gain target for SFY19 is 22 TFC Homes.

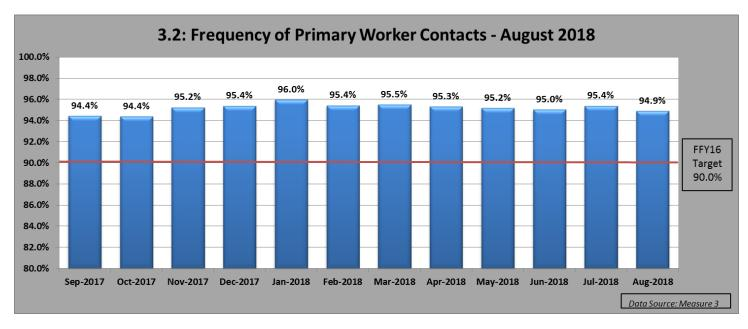
Page 8 of 16



	Sep-2017	Oct-2017	Nov-2017	Dec-2017	Jan-2018	Feb-2018	Mar-2018	Apr-2018	May-2018	Jun-2018	Jul-2018	Aug-2018
Contacts												
Made by Any												
Worker	8405	8342	8268	8200	8155	8189	8138	8009	7946	7869	7881	7669
Minimum												
Contacts												
Required	8654	8573	8503	8359	8359	8391	8333	8212	8153	8078	8064	7899
% Made												
70 IVIGGE	97.1%	97.3%	97.2%	98.1%	97.6%	97.6%	97.7%	97.5%	97.5%	97.4%	97.7%	97.1%

**Data:** The Data reflects the total number of required visits due to children in Out of Home Care and the number of total required visits made for a given month. Only one visit per month is counted even though multiple visits may have been made during the month.

Comments - Oct 2018: The visitation rate for all worker visits in August 2018 was 97.1%.

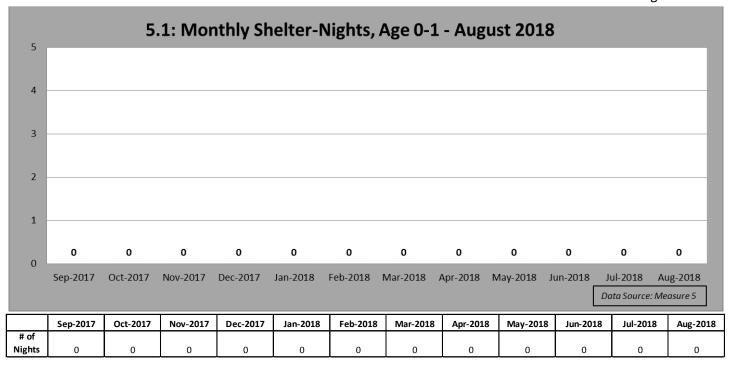


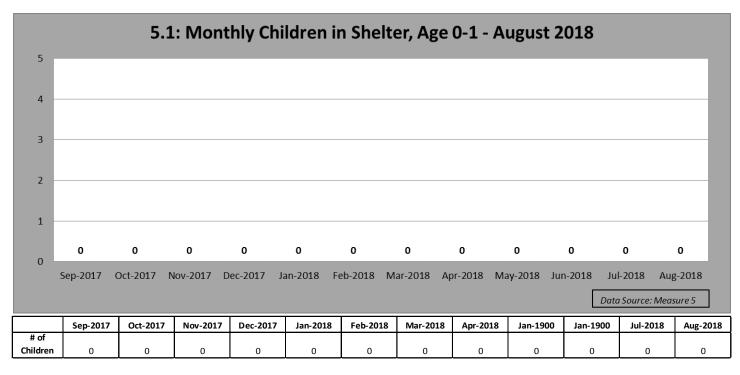
	Sep-2017	Oct-2017	Nov-2017	Dec-2017	Jan-2018	Feb-2018	Mar-2018	Apr-2018	May-2018	Jun-2018	Jul-2018	Aug-2018
Contacts Made by Primary Worker	7929	7836	7833	7720	7764	7759	7714	7599	7527	7448	7480	7279
Minimum Contacts Required	8396	8302	8224	8094	8090	8130	8076	7972	7908	7837	7842	7670
% Made	94.4%	94.4%	95.2%	95.4%	96.0%	95.4%	95.5%	95.3%	95.2%	95.0%	95.4%	94.9%

**Data:** The Data reflects the total number of required visits due to children in Out of Home Care and the number of total required visits made by the primary assigned worker for a given month. Only one visit per month by the primary worker is counted even though multiple visits may have been made by multiple workers during the month. Beginning in October 2015, the target for FFY16 is 90.0%.

Comments – Oct 2018: The worker visitation rate for primary workers in August 2018 was 94.9%.

Data Source: KIDS Data Page **9** of **16** 

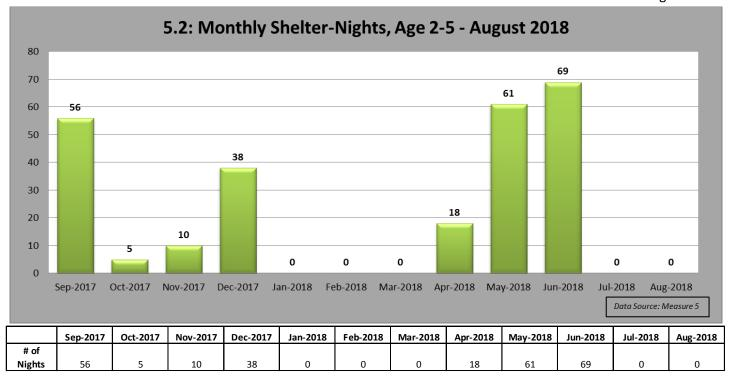


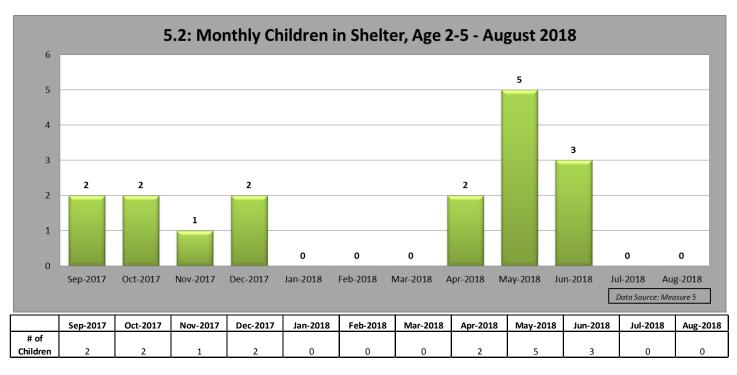


**Data**: Data shown for the number of children will count some children more than once if their shelter stay extended from one month into the next. This Pinnacle Plan Measure was implemented 12/31/12. Automatic exceptions will be made for children in the following circumstances: If the child is part of a sibling set of 4 or more or a child placed with a minor parent who is also in DHS custody.

Comments – Oct 2018: In August 2018, 0 children age 0-1 year spent a total of 0 nights in the shelter. There were 1,920 children age 0-1 year in Out of Home Care in August 2018 and none of those children spent a night in the shelter (100% of children age 0-1 year). There were 152 children age 0-1 year removed during the month of August and none of the children had a shelter stay (100% of children in care age 0-1 year).

Data Source: KIDS Data Page **10** of **16** 

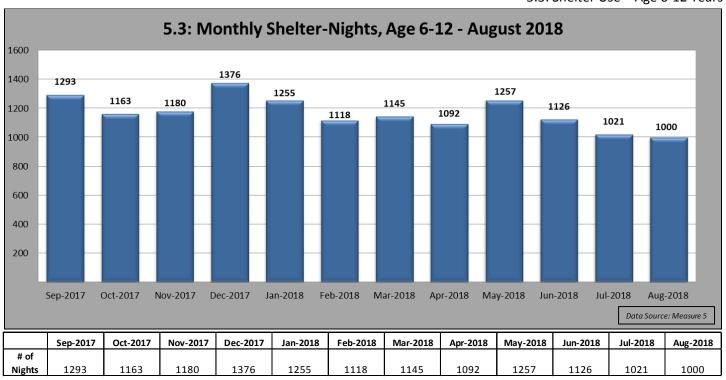


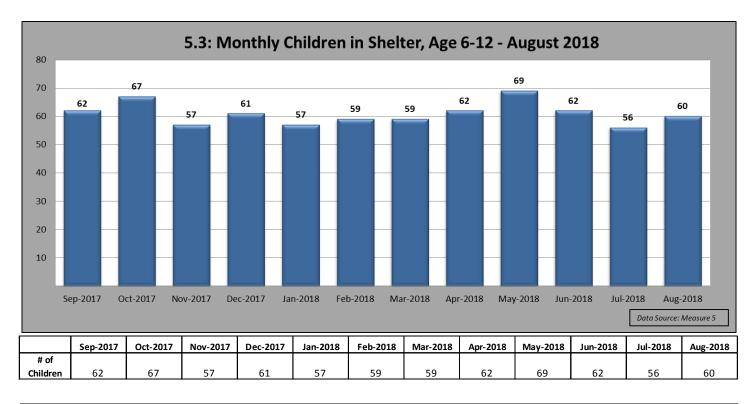


**Data:** Data shown for the number of children will count some children more than once if their shelter stay extended from one month into the next. The Pinnacle Plan commitment to stop the use of shelters for children age 2-5 years was implemented on 7/1/13.

Comments – Oct 2018: In August 2018, 0 children age 2-5 years spent a total of 0 nights in the shelter. There were 2,725 children age 2-5 years in care in August 2018 and none of those children spend a night in the shelter (100% of children age 2-5 years). There were 129 children age 2-5 years removed during the month of August and none of those children had a shelter stay (100% of children in care age 2-5 years).

Data Source: KIDS Data Page **11** of **16** 

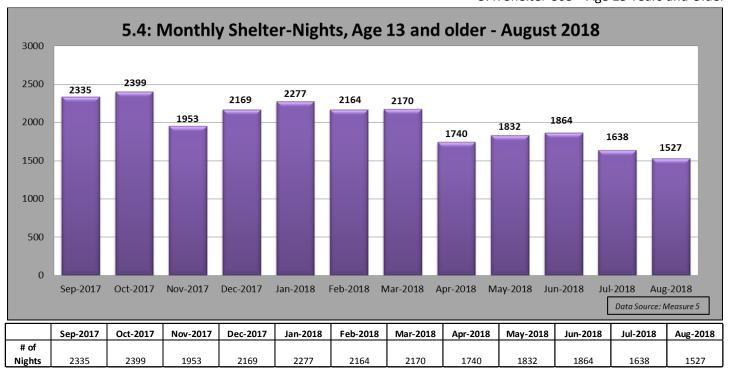


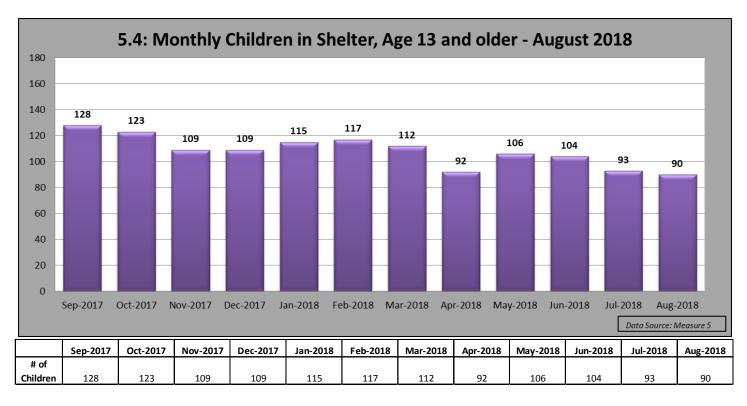


**Data:** Data shown for the number of children will count some children more than once if their shelter stay extended from one month into the next. The Pinnacle Plan commitment to stop the use of shelters for children age 6-12 years was fully implemented by 1/1/15.

Comments – Oct 2018: In August 2018, 60 children age 6-12 years spent a total of 1,000 nights in the shelter. There were 2,957 children age 6-12 years in care in August 2018 and 2,897 of those did not spend a night in the shelter (98.0% of children age 6-12 years). There were 139 children age 6-12 years removed in August and 128 of those children did not have a shelter stay (92.1% of children in care age 6-12 years).

Data Source: KIDS Data Page **12** of **16** 

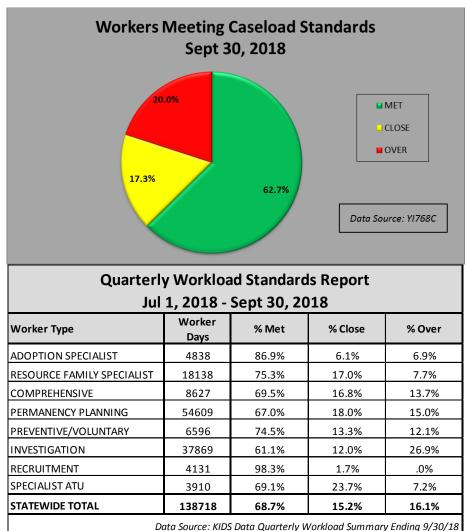




**Data:** Data shown for the number of children will count some children more than once if their shelter stay extended from one month into the next.

Comments – Oct 2018: In August 2018, 90 children age 13 and older spent a total of 1,527 nights in the shelter. There were 1,263 children age 13-18 years in care in August 2018. Of those, 1,173 children did not spend a night in the shelter (92.9% of children in care age 13-18 years). There were 40 children age 13-18 years removed during the month of August and 27 of these children did not have a shelter stay (67.5% of children in care age 13-18 years).

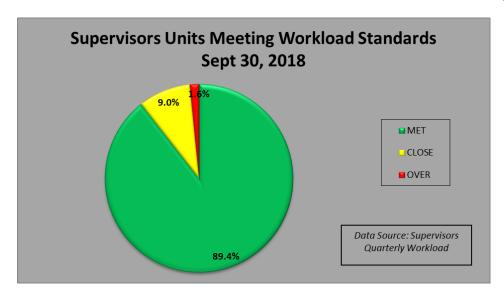
Data Source: KIDS Data



**Data:** Utilizing the standards set forth in the Pinnacle Plan, each individual type of case is assigned a weight and then the weights are added up in order to determine a worker's caseload. The consolidated workload tracking process allows Oklahoma to factor in the worker's "Workload Capacity." A snapshot is taken every morning at 12:00 am of the workload of all Child Welfare workers. The entire workload of workers with a qualifying assignment to a case (CPS, PP, FCS, Adoption, and Resource) are calculated and compared against the caseload standards. The workload is classified as meeting standards if it is 100% or below a caseload. If the workload is over 100% but less than 120% of a caseload, it is considered to be "over but close"; otherwise the workload is considered to be over the standard. The measure tracks each worker - each day to determine if they meet the standard, and this is called a "worker day". Work performed by Child Welfare Specialists, is broken into multiple categories. This measure will look specifically at Permanency Planning, Preventive/Voluntary, Investigation, Adoption, Resource Family Specialist, Recruitment, and Adoption Transition Unit Workers. For reporting purposes, the Quarterly totals will be included, as well as a point in time percentage of the number of workers "meeting," "close," and "over" workload standards on the last day of the reporting period.

Comments – Oct 2018: As of 9/30/18, using the point in time YI768C Workload data report, the percentage of Child Welfare Workers meeting the standard is 62.7%, with 17.3% being "Close", and 20.0% "Over Standard". Of the 1490 workers, 934 workers were meeting workload standards, 258 workers were close, and 298 workers were over the standard. For the period of Jul 1, 2018 – Sept 30, 2018, the quarterly data shows that the percentage of Child Welfare Workers "meeting" the standard is 68.7%, with 15.2% being "Close", and 16.1% "Over Standard."

Data Source: KIDS Data Page **14** of **16** 



**Data:** This measure looks at Supervisor Units in regards to the worker standard per unit. There are two parts to determine if a supervisor unit meets the standard. First, the measure looks at the number of Child Welfare Workers each supervisor is currently supervising in their unit. The target is for each unit to have a ratio of 5 Child Welfare Workers to 1 Supervisor. If a Unit has a ratio of 5:1 or less, they are considered to meet the standard. Units are "Close" if they are 1-20% over with a ratio of 6:1. All Units with a ratio of 7:1 or over are considered "Over". Each worker accounts for 0.2% of a supervisor's workload capacity. Secondly, the measure looks at any of those supervisors who are currently supervising caseload carrying workers and also have primary assignments on their own workload. Because these workload assignments deduct from a supervisor's capacity to supervise their workers, this additional caseload must be factored into the measurement. If a supervisor has less than two case assignments this will not be calculated into the measurement. For any other assignments on a supervisor's capacity, which includes the number of workers being supervised. With this combined calculation of the supervisor's workload capacity, it is then determined how many of these supervisor units are meeting the workload standard. This information is based on KIDS ORG data and HRMD Data and is point in time as of the last date of the reporting period.

**Comments – Oct 2018:** The total number of Child Welfare Supervisor Units "Meeting the Standard" is 89.4%, with 9.0% being "Close", and 1.6% "Over Standard". There are 379 supervisor units with 339 units meeting the standard, 34 units close and 6 units over the standard.

Data Source: KIDS Data Page **15** of **16** 

Context Data											
Children in Out of Ho	Children in Out of Home Care Population Served										
August 2018 - 8,865 Children											
Age	# of Children	% of Total									
0-1 Years	1920	21.7%									
2-5 Years	2725	30.7%									
6-12 Years	2957	33.4%									
Over 13 Years	1263	14.2%									
	8865	100.0%									
Race	# of Children	% of Total									
White	3401	38.4%									
African American	765	8.6%									
Multi Race	2432	27.4%									
Native American	681	7.7%									
Hispanic*	1581	17.8%									
Pacific Islander	2	0.0%									
Asian	3	0.0%									
TOTAL	8865	100.00%									
*Note: Hispanic or Latino o	rigin is not counted as a	primary race									

