Oklahoma Health Care Authority Medical Advisory Committee Meeting

AGENDA September 17, 2015 1:00 p.m. – 3:30pm

Charles Ed McFall Board Room

- I. Welcome, Roll Call, and Public Comment Instructions: Chairman, Steven Crawford, M.D.
- II. Public Comments (2 minute limit)
- III. MAC Member Comments/Discussion
- IV. Action Item: Approval of Minutes of the July 16, 2015 Medical Advisory Committee Meeting
- V. <u>Financial Report</u> SFY15 for the 10 months ended June 30, 2015: Gloria Hudson, Director of General Accounting

 a. SFY16 Budget: Vickie Kersey, Purchasing Manager
- VI. <u>SoonerCare Operations Update and Patient Care Management update</u>: Marlene Asmussen, Population Care Management Director
- VII. Oklahoma State Innovation Model (OSIM) Status Update: Isaac Lutz, Center for Health Innovation and Effectiveness; Oklahoma State Department of Health
- VIII. <u>Aged, Blind, and Disabled (ABD) Care Coordination Request For Information (RFI)</u> <u>Presentation:</u> **Buffy Heater**, Director Strategic Planning and Reform
 - IX. <u>Informational Items Only not actionable</u>: **Demetria Bennett, Policy Development Coordinator**
 - X. New Business
 - XI. Adjourn

Next Meeting Thursday, November 19, 2015 1:00 p.m. – 3:30pm Charles Ed McFall Board Room 4345 N Lincoln Blvd Oklahoma City, OK 73105

Oklahoma Health Care Authority Medical Advisory Committee Meeting

Welcome and Roll Call

Chairman Crawford called the meeting to order at 1:00PM and asked for a roll call. Delegates present were Ms. Bierig (by phone), Ms. Booten-Hiser (by phone), Dr. Crawford, Ms. Felty, Ms. Fritz, Dr. Gastorf (by phone), Mr. Goforth, Dr. Grogg (by phone), Ms. Hastings (after roll call), Mr. Jones, Ms. Mays, Dr. McNeill, Ms. Pratt-Reid, Dr. Rhynes, Mr. Snyder, and Mr. Tallent. Alternates present were Ms. Baer, Mr. Clay, Mr. Rains-Sims, Dr. Waggoner, and Dr. Rhoades (after roll call), providing a quorum. Delegates absent without an alternate present were: Dr. Cavallaro, Ms. Galloway, Dr. Kirkpatrick, Mr. Patterson, Dr. Simon, Dr. Walton, Dr. Wright, and Dr. Woodward.

Public Comments

There were no public comments.

Member Comments Approval of Minutes

Dr. McNeill moved that the minutes of the May 20, 2015 meeting be accepted as submitted online. Mr. Tallent seconded the motion. The vote to accept was unanimous.

Financial Update

Gloria Hudson, Director of General Accounting for the Oklahoma Health Care Authority (OHCA), gave the financial report for the state fiscal year 2015, first ten months, ending April 30, 2015. She added that preliminary data through June 30 indicates that the agency would remain slightly under budget.

SoonerCare Operations Update

Marlene Asmussen, Population Care Management for OHCA, gave the SoonerCare Operations report. She said that member enrollment numbers are down slightly from the previous month; provider enrollment showed that a large capacity is available. Dr. McNeill asked why the Insure Oklahoma numbers were down to 17,000 from a previous high of 30-35,000. Becky Pasternik-Ikard, Deputy State Medicaid Director, responded that in January 2014, the income level for eligibility was reduced significantly, removing about 8,000 from that group. Small business participation has also dropped. She noted that the agency was recently awarded a position that will help promote the program. Dr. Crawford confirmed that the federal government mandated the income eligibility change and pointed out that capacity for Insure Oklahoma was readily available.

ABD Care Coordination Update

Becky Pasternik-Ikard highlighted the agency's webpage that details the status and timeframe for the agency's activity in response to HB 1566 requiring a request for proposal (RFP) for care coordination for Aged, Blind, and Disabled members. Presently, the agency is asking for public comment, has released a request for information (RFI) release, and has scheduled stakeholder meetings. Two RFPs have also been issued for a Development Consultant and an Evaluation Consultant, respectively.

Ms. Mays asked about details relating to dually-eligible members and the previous stakeholder work done at the agency for that population. Ms. Pasternik-Ikard responded that duals would be included, but that details are still forthcoming. Dr. Crawford confirmed that the population did not include those in nursing homes.

Mr. Goforth asked about the desired outcome of the project. Ms. Pasternik-Ikard replied that it is information gathering to prepare an RFP to achieve care coordination and health care delivery that controls costs. Mr. Goforth followed up with a comment about cost savings related to home-based care. Ms. Pasternik-Ikard added that documented cost savings were seen through reduced inpatient hospital stays, reduced readmissions, and decreased emergency room visits in the agency's non-dual Health Management Program. She also said that improved care was a focus.

Strategic Planning Report

September 17, 2015

Oklahoma Health Care Authority Medical Advisory Committee Meeting

Melanie Lawrence, Assistant Director, Strategic Planning & Reform detailed information about the upcoming Strategic Planning Conference (SPC), formerly the Board Retreat and encouraged registration. She then spoke of the Portfolio and Project Management Office recently formed to align projects with agency goals and help track the progress of project development. Finally, Ms. Lawrence reported on the annual Strategic Planning Staff Survey, noting that over 1,000 suggestions were received, many of which mirror comments and issues being dealt with by the Medical Advisory Committee. Ms. Felty commended the turnout and asked if the survey might be extended to SPC attendees. Ms. Lawrence concurred.

Insure Oklahoma Sponsor's Choice Draft Amendment

Sherris Harris-Ososanya, Waiver Development Coordinator directed the members to the agency's website where comments were solicited. She said that the waiver was a significant change to the Insure Oklahoma program. Dr. Crawford noted that the waiver would increase funding with no cost to the state through another federal funding stream.

Presentation, Discussion, and Action on Proposed Rule Changes

Demetria Bennett, Policy Development Coordinator for OHCA presented the two proposed rules changes (PRC) before the committee.

- a) **15-01, Adult Dental Coverage for Transplant Clearance:** She noted that there were a few public comments that were incorporated into the proposed rule change. Dr. Lopez responded to Dr. Crawford's question about the reason for the change saying that there are currently no dental benefits for adults, thereby imposing a barrier to obtaining dental clearance as requested before organ transplantation. Dr. McNeill moved to accept the change, Mr. Tallent seconded the motion and it passed unanimously.
- b) **15-10 Long Term Care Rules:** After no discussion by the members, Mr. Tallent moved and Mr. Rains-Sims seconded the acceptance of the rule change. It passed without dissent.

Informational Items – State Plan Amendment Rate Changes

Ms. Bennett asked the members to visit the agency's website to review and comment on currently proposed policy changes.

New Business/Member Comments

Dr. Crawford requested a follow-up report on the recommendations of the committee's last meeting. Carrie Evans, Chief Financial Officer, reported that agency had pulled the request for a rate change for mid-level practitioners and altering the stationary oxygen benefit due to improved financial status.

Dr. McNeill asked that the agency involve the parties in the initial discussions when the budget cuts are anticipated. Dr. Lopez responded that feedback is always welcome and suggested that now is a good time to make those suggestions.

Dr. Rhynes followed-up on his May request that reimbursement for eyeglasses not be reduced to the level of \$10 and provided invoices that showed costs ranging from \$30 to \$44 depending on the strength of the lens. He asked that the agency respond to his concern that optometrists would lose money serving SoonerCare members. Dr. Lopez asked what percentage of his patients required stronger lenses. Dr. Rhynes said that a majority of his patients fall into a +6 to -4 range and noted that his numbers may be skewed because he served mostly children.

Dr. Rhynes reported that nine office managers in his part of the state were being told that if SoonerCare members had a primary insurance they could not bill SoonerCare for the co-pay. Their claims for the co-pay were being denied with a

Oklahoma Health Care Authority Medical Advisory Committee Meeting

notice to resubmit with a CMS 1500 form along with an EOB. He asked if that was now standard policy. No one from the agency was present to respond, but Becky Pasternik-Ikard and Dr. Lopez offered to respond at a later date.

Mr. Clay asked why the Board was presented the proposal to remove CPAP and sleep studies for adults despite the MAC's unanimous disapproval of the proposals. Ms. Evans responded that the CEO, Nico Gomez made the decision to move forward after reviewing the updated financial status of the agency. Dr. Lopez added that the decisions to cut benefits were extremely difficult yet necessary. The agency would like to add benefits but instead had to make tough choices. Mr. Clay asked that the next round of cuts be made across the board to "make a level playing field."

Mr. Tallent suggested that next year the committee be more proactive because this year the state had already scooped up every available dollar and if the agency was not strategic in future cuts, they could start losing providers. Dr. Crawford indicated that adding an agenda item for general discussion of the budget should be considered for future meetings.

<u>Adjournment</u>

Mr. Tallent moved that the meeting be adjourned and Ms. Fritz seconded the motion. There was no dissent and the meeting adjourned at 2:00 PM with a notice that the next meeting will be September 17, 2015.

Back to Agenda

Oklahoma Health Care Authority Medical Advisory Committee Meeting **FINANCIAL REPORT** For the State Fiscal Year Ended June 30, 2015 Submitted to the CEO & Board

- Revenues for OHCA through June, accounting for receivables, were **\$3,925,430,068** or **1.3% under** budget.
- Expenditures for OHCA, accounting for encumbrances, were **\$3,916,130,608 or 1.6%** under budget.
- The state dollar budget variance through June is a **positive \$11,745,308.**
- The budget variance is primarily attributable to the following (in millions):

Expenditures: Medicaid Program Variance Administration	27.0 5.1
Revenues: Drug Rebate Taxes and Fees Overpayments/Settlements FY15 Carryover Committed to FY16	7.5 3.8 8.3 (40.0)
Total FY 15 Variance	\$ 11.7

ATTACHMENTS

1
2
3
4
5
6
7

ENUES	FY15 Budget VTD		FY15		Variance	% Ov
ENUES	Budget YTD	¢	Actual YTD	¢	Variance	(Und C
State Appropriations Ecdoral Funds Oklahoma Health Care Authority	\$ 953,100,514	\$	953,100,514	\$	-	
Medical Advisory Committee Meeting	2,312,411,269		2,265,753,721		(46,657,548)	(2
OKLAHOMA HEALTH CARE	UTHORITY		48,380,645		3,489,026	7
Quality of Care Collections SFY 15 Carryover Committed to Strange of Revenues & Exper	nditures: OH	CA	76,324,319		(585,196)	(0
	ne 30,2015				(40,000,000)	100
	61,029,661		61,029,661		-	(
Federal Deferral - Interest	-		271,196		271,196	(
Drug Rebates	230,190,583		250,004,319		19,813,736	8
Medical Refunds	45,226,096		55,537,488		10,311,392	2
Supplemental Hospital Offset Payment Program	197,503,980		197,503,980		-	(
Other Revenues	16,883,173		17,524,226		641,053	:
TOTAL REVENUES	\$ 3,978,146,410	\$	3,925,430,068	\$	(52,716,342)	(1
	FY15		FY15			% (0
ENDITURES	Budget YTD		Actual YTD		Variance	Unc
ADMINISTRATION - OPERATING	\$ 57,745,685	\$	52,185,601	\$	5,560,084	1
ADMINISTRATION - CONTRACTS	\$ 130,494,112	\$	123,702,030	\$	6,792,082	
MEDICAID PROGRAMS						
Managed Care:						
SoonerCare Choice	40,490,236		37,097,773		3,392,462	
Acute Fee for Service Payments:						
Hospital Services	911,250,700		914,540,341		(3,289,641)	(0
Behavioral Health	19,893,212		19,306,143		587,069	
Physicians	492,771,908		479,992,992		12,778,917	
Dentists	136,303,094		127,448,283		8,854,811	
Other Practitioners	42,027,354		38,132,792		3,894,562	
Home Health Care	21,020,640		19,719,725		1,300,914	
Lab & Radiology	74,539,801		73,789,165		750,636	
Medical Supplies	39,746,187		39,970,987		(224,800)	(0
Ambulatory/Clinics	124,349,066		123,299,352		1,049,714	
Prescription Drugs	479,606,461		481,111,205		(1,504,745)	(0
OHCA Therapeutic Foster Care	2,010,194		1,544,476		465,718	2
Other Payments:						
Nursing Facilities	579,606,680		562,131,352		17,475,328	
Intermediate Care Facilities for Individuals with Intellectual Disabilities Private	60,635,132		59,144,152		1,490,980	
Medicare Buy-In	136,514,983		134,053,819		2,461,164	
Transportation	69,974,809		68,567,356		1,407,453	
Money Follows the Person-OHCA	1,022,695		608,630		414,065	
Electonic Health Records-Incentive Payments	32,630,420		32,630,420		-	
Part D Phase-In Contribution	78,014,633		77,299,141		715,492	
Supplemental Hospital Offset Payment Program	449,854,873		449,854,873		-	(
Total OHCA Medical Programs	3,792,263,079		3,740,242,977		52,020,102	
OHCA Non-Title XIX Medical Payments	89,382		-		89,382	
TOTAL OHCA	\$ 3,980,592,258	\$	3,916,130,608	\$	64,461,650	
REVENUES OVER/(UNDER) EXPENDITURES	\$ (2,445,848)	¢	9,299,460	\$	11,745,308	

Oklahoma Health Care Authority Medical Advisory Committee Meeting

OKLAHOMA HEALTH CARE AUTHORITY

Total Medicaid Program Expenditures by Source of State Funds For the Fiscal Year Ended June 30, 2015

		Health Care	Quality of		SHOPP	BCC	Other State
Category of Service	Total	Authority	Care Fund	HEEIA	Fund	Revolving Fund	Agencies
SoonerCare Choice	\$ 37,244,938			147,165		\$ 15,088	•
Inpatient Acute Care	1,068,610,859	627,383,373	486,687	3,629,403	347,449,538	1,442,935	88,218,923
Outpatient Acute Care	363,812,586	281,113,761	41,604	3,919,253	74,665,987	4,071,982	
Behavioral Health - Inpatient	51,368,358	11,630,004	-	264,327	26,415,674	-	13,058,353
Behavioral Health - Psychiatrist	8,999,813	7,676,139	-	-	1,323,674	-	-
Behavioral Health - Outpatient	28,049,545	-	-	-	-	-	28,049,545
Behaviorial Health-Health Home	3,930,992	-	-	-	-	-	3,930,992
Behavioral Health Facility- Rehab	252,606,622	-	-	-	-	87,799	252,606,622
Behavioral Health - Case Management	20,502,154	-	-	-	-	-	20,502,154
Behavioral Health - PRTF	89,445,595	-	-	-	-	-	89,445,595
Residential Behavioral Management	22,742,184	-	-	-	-	-	22,742,184
Targeted Case Management	69,353,885	-	-	-	-	-	69,353,885
Therapeutic Foster Care	1,544,476	1,544,476	-	-	-	-	-
Physicians	541,740,537	473,980,071	58,101	5,383,916	-	5,954,819	56,363,629
Dentists	127,477,217	127,429,676	-	28,934	-	18,606	-
Mid Level Practitioners	2,889,840	2,871,308	-	16,772	-	1,759	-
Other Practitioners	35,347,818	34,806,268	446,364	88,093	-	7,093	-
Home Health Care	19,725,937	19,699,256	-	6,211	-	20,469	-
Lab & Radiology	75,400,658	73,243,214	-	1,611,492	-	545,951	-
Medical Supplies	40,245,193	37,184,722	2,711,535	274,206	-	74,730	-
Clinic Services	123,131,135	115,019,167	-	684,495	-	208,957	7,218,516
Ambulatory Surgery Centers	8,258,982	8,047,099	-	187,754	-	24,129	-
Personal Care Services	13,080,231	-	-	-	-	-	13,080,231
Nursing Facilities	562,131,352	353,961,959	208,167,411	-	-	1,982	-
Transportation	68,249,596	65,563,143	2,613,196	-	-	73,257	-
GME/IME/DME	142,467,198	-	-	-	-	-	142,467,198
ICF/IID Private	59,144,152	48,469,220	10,674,932	-	-	-	-
ICF/IID Public	41,246,437	-	-	-	-	-	41,246,437
CMS Payments	211,352,960	210,629,418	723,542	-	-	-	, -, -
Prescription Drugs	490,628,801	479,276,783	-	9,517,596	-	1,834,422	-
Miscellaneous Medical Payments	317,760	296,854	-	-	-	20,906	-
Home and Community Based Waiver	186,670,489		-	-	-		186,670,489
Homeward Bound Waiver	88,134,840	-	-	-	-	-	88,134,840
Money Follows the Person	12,274,756	608,630	-	-	-	-	11,666,126
In-Home Support Waiver	25,035,000	-	-	-	-	-	25,035,000
ADvantage Waiver	173,218,398	-	-	-	-	-	173,218,398
Family Planning/Family Planning Waiver	7,512,126	-	-	-	-	-	7,512,126
Premium Assistance*	42,314,784	-	-	42,314,784	-	-	
Electronic Health Records Incentive Payments	32,630,420	32,630,420	-	_,	-	-	-
Total Medicaid Expenditures	\$ 5,148,838,624	\$ 3,050,147,647	\$ 225,923,371 \$	68,074,404	\$ 449,854,873	\$ 14,404,885	\$1,340,521,244

Oklahoma Health Care Authority Medical Advisory Committee Meeting

OKLAHOMA HEALTH CARE AUTHORITY

Summary of Revenues & Expenditures:

Other State Agencies

For the Fiscal Year Ended June 30, 2015

	FY15
REVENUE	Actual YTD
Revenues from Other State Agencies	\$553,254,750
Federal Funds	844,523,153
TOTAL REVENUES	\$1,397,777,90
EXPENDITURES	Actual YTD
Department of Human Services	
Home and Community Based Waiver	\$186,670,489
Money Follows the Person	11,666,126
Homeward Bound Waiver	88,134,840
In-Home Support Waivers	25,035,000
ADvantage Waiver	173,218,398
Intermediate Care Facilities for Individuals with Intellectual Disabilities	
Public	41,246,437
Personal Care	13,080,231
Residential Behavioral Management	17,613,557
Targeted Case Management	53,685,673
Total Department of Human Services	610,350,751
State Employees Physician Payment	
Physician Payments	56,363,629
Total State Employees Physician Payment	56,363,629
Education Payments	
Graduate Medical Education	92,906,146
Graduate Medical Education - Physicians Manpower Training Commission	6,054,472
Indirect Medical Education	31,865,924
Direct Medical Education	11,640,656
Total Education Payments	142,467,198
Office of Juvenile Affairs	
Targeted Case Management	3,136,035
Residential Behavioral Management - Foster Care	1,327,936
Residential Behavioral Management	5,128,627
-	8,264,662

Oklahoma Health Care Authority Medical Advisory Committee Meeting

Department of Mental Health	
Case Management	20,502,154
Inpatient Psychiatric Free-standing	13,058,353
Outpatient	28,049,545
Health Homes	3,930,992
Psychiatric Residential Treatment Facility	89,445,595
Rehabilitation Centers	252,606,622
Total Department of Mental Health	407,593,261
State Department of Health	
Children's First	1,516,509
Sooner Start	2,467,003
Early Intervention	4,371,351
Early and Periodic Screening, Diagnosis, and Treatment Clinic	2,041,062
Family Planning	(63,604)
Family Planning Waiver	7,550,585
Maternity Clinic	31,416
Total Department of Health	17,914,321
County Health Departments	
EPSDT Clinic	734,426
Family Planning Waiver	25,145
Total County Health Departments	759,571
State Department of Education	168,196
Public Schools	6,476,122
Medicare DRG Limit	79,291,622
Native American Tribal Agreements	1,944,609
Department of Corrections	1,849,128
JD McCarty	7,078,173
Total OSA Medicaid Program	\$1,340,521,244
OSA Non-Medicaid Programs	\$75,102,141
Accounts Receivable from OSA	\$17,845,483

Oklahoma Health Care Authority Medical Advisory Committee Meeting

OKLAHOMA HEALTH CARE AUTHORITY

	MMARY OF REVE				
Fund 205:	Supplemental Hos	•	-		
	For the Fiscal Yea	r Ended June 30,	, 2015		
EVENUES					FY 15 Revenue
SHOPP Assessment Fee					\$ 197,157,03
Federal Draws					282,239,61
Interest					174,43
Penalties					172,51
State Appropriations					(30,200,00
TOTAL REVENUES					\$ 449,543,59
					FY 15
(PENDITURES	Quarter	Quarter	Quarter	Quarter	Expenditure
		401414 40104144			
Program Costs:		10/1/14 - 12/31/14	1/1/15 - 3/31/15	4/1/15 - 6/30/15	¢ 047 440 50
Hospital - Inpatient Care	92,872,986	92,764,153	78,587,045	83,225,354	. , ,
Hospital -Outpatient Care Psychiatric Facilities-Inpatient	15,052,817 6,919,304	15,729,600	21,418,128	22,465,442 6,265,547	
Rehabilitation Facilities-Inpatient	272,784	7,316,146 288,429	5,914,677 370,249	392,213	
Total OHCA Program Costs	115,117,891	116,098,329	106,290,098	112,348,555	
	110,111,001	110,000,020	100,200,000	112,040,000	· · · · · · · · · · · · · · · · · · ·
Total Expenditures					\$ 449,854,87
ASH BALANCE					\$ (311,28
Expenditures and Federal Revenue processed th	rough Fund 340				

OKLAHOMA HEALTH CARE AUTHORITY

SUMMARY OF REVENUES & EXPENDITURES:

Fund 230: Nursing Facility Quality of Care Fund

For the Fiscal Year Ended June 30, 2015

REVENUES	Total Revenue	State Share
Quality of Care Assessment	\$ 76,282,083	\$ 76,282,083
Interest Earned	42,235	42,235
TOTAL REVENUES	\$ 76,324,319	\$ 76,324,319

EXPENDITURES	FY 15 Total \$ YTD	FY 15 State \$ YTD	Total State \$ Cost
Program Costs			
Nursing Facility Rate Adjustment	\$204,544,100	\$ 77,113,126	j
Eyeglasses and Dentures	270,111	101,832	-
Personal Allowance Increase	3,353,200	1,264,156	j
Coverage for Durable Medical Equipment and Supplies	2,711,535	1,022,249)
Coverage of Qualified Medicare Beneficiary	1,032,756	389,349	1
Part D Phase-In	723,542	723,542	
ICF/IID Rate Adjustment	5,506,816	2,076,070	1
Acute Services ICF/IID	5,168,116	1,948,380	1
Non-emergency Transportation - Soonerride	2,613,196	985,175)
Total Program Costs	\$ 225,923,371	\$ 85,623,877	\$ 85,623,877
Administration			
OHCA Administration Costs	\$ 497,958	\$ 248,979)
DHS-Ombudsmen	263,027		
OSDH-Nursing Facility Inspectors	400,000	•	
Mike Fine, CPA	11,000	5,500)
Total Administration Costs	\$ 1,171,985	\$ 917,506	\$ 917,506
Total Quality of Care Fee Costs	\$ 227,095,356	\$ 86,541,383	i -
TOTAL STATE SHARE OF COSTS			\$ 86,541,383

Note: Expenditure amounts are for informational purposes only. Actual payments are made from Fund 340. Revenues deposited into the fund are transferred to Fund 340 to support the costs, not to exceed the calculated state share amount.

OKLAHOMA HEALTH CARE AUTHORITY SUMMARY OF REVENUES & EXPENDITURES: Fund 245: Health Employee and Economy Improvement Act Revolving Fund

For the Fiscal Year Ended June 30, 2015

	FY 14	FY 15	Total
REVENUES	 Carryover	Revenue	Revenue
Prior Year Balance	\$ 13,950,701	\$-	\$ 7,244,635
State Appropriations	-	-	-
Tobacco Tax Collections	-	39,834,939	39,834,939
Interest Income	-	327,568	327,568
Federal Draws	160,262	27,753,556	27,753,556
All Kids Act	(6,613,703)	131,277	131,277
TOTAL REVENUES	\$ 7,497,260	\$ 68,047,339	\$ 75,160,697

		FY 14		FY 15	
EXPENDITURES		xpenditures	Exp	penditures	Total \$ YTD
Program Costs:					
	Employer Sponsored Insura	nce	\$ 4	41,640,239	\$ 41,640,239
	College Students			309,880	111,495
	All Kids Act			364,665	364,665
Individual Plan					
	SoonerCare Choice		\$	141,522	\$ 50,920
	Inpatient Hospital			3,600,491	1,295,457
	Outpatient Hospital			3,857,339	1,387,870
	BH - Inpatient Services-DR	G		261,320	94,023
	BH -Psychiatrist			-	-
	Physicians			5,370,256	1,932,218
	Dentists			28,149	10,128
	Mid Level Practitioner			16,036	5,770
	Other Practitioners			86,716	31,201
	Home Health			6,211	2,235
	Lab and Radiology			1,593,478	573,333
	Medical Supplies			261,486	94,083
	Clinic Services			677,123	243,629
	Ambulatory Surgery Center			180,721	65,023
	Prescription Drugs			9,371,181	3,371,751
	Miscellaneous Medical			-	-
	Premiums Collected			-	(456,609)
Total Individual	Plan		\$ 2	25,452,030	\$ 8,701,031

Oklahoma Health Care Authority Medical Advisory Committee Meeting

College Students-Service Costs All Kids Act- Service Costs		\$ \$	307,395 195	\$ \$	110,601 70	
Total OHCA Program Costs			\$	68,074,404	\$	50,928,101
Administrative Costs						
Salaries	\$	30,565	\$	1,364,424	\$	1,394,989
Operating Costs		125,839		579,667		705,506
Health Dept-Postponing		-		-		-
Contract - HP		96,221		1,436,807		1,533,028
Total Administrative Costs	\$	252,625	\$	3,380,898	\$	3,633,523
Total Expenditures					\$	54,561,624
NET CASH BALANCE	\$	7,244,635			\$	20,599,074

Oklahoma Health Care Authority Medical

Advisory Committee Meeting

OKLAHOMA HEALTH CARE AUTHORITY

SUMMARY OF REVENUES & EXPENDITURES:

Fund 250: Belle Maxine Hilliard Breast and Cervical Cancer Treatment Revolving Fund For the Fiscal Year Ended June 30, 2015

REVENUES	FY 15 Revenue	State Share
Tobacco Tax Collections	\$ 793,915	\$ 793,915
TOTAL REVENUES	\$ 793,915	\$ 793,915

		FY 15		FY 15	Total
ENDITURES	T	otal \$ YTD	St	ate \$ YTD	State \$ Cos
Program Costs					
SoonerCare Choice	\$	15,088	\$	3,982	
Inpatient Hospital		1,442,935		380,790	
Outpatient Hospital		4,071,982		1,074,596	
Inpatient Services-DRG		-		-	
Psychiatrist		-		-	
TFC-OHCA		-		-	
Nursing Facility		1,982		523	
Physicians		5,954,819		1,571,477	
Dentists		18,606		4,910	
Mid-level Practitioner		1,759		464	
Other Practitioners		7,093		1,872	
Home Health		20,469		5,402	
Lab & Radiology		545,951		144,076	
Medical Supplies		74,730		19,721	
Clinic Services		208,957		55,144	
Ambulatory Surgery Center		24,129		6,368	
Prescription Drugs		1,834,422		484,104	
Transportation		73,257		19,333	
Miscellaneous Medical		20,906		5,517	
Total OHCA Program Costs	\$	14,317,086	\$	3,778,279	
OSA DMHSAS Rehab	\$	87,799	\$	23,170	
Total Medicaid Program Costs	\$	14,404,885	\$	3,801,449	

TOTAL STATE SHARE OF COSTS

Note: Expenditure amounts are for informational purposes only. Actual payments are made from Fund 340. Revenues deposited into the fund are transferred to Fund 340 to support the costs, not to exceed the calculated state share amount.

\$ 3,801,449

OKLAHOMA HEALTH CARE AUTHORITY FY-16 BUDGET WORK PROGRAM

Summary by Program Expenditure

				%
Description Medical Program	FY-15	FY-16	Inc / (Dec)	Change
Managed Care - Choice / HAN / PACE	40,490,236	44,207,031	3,716,795	9.2%
Hospitals	912,250,700	933,125,391	20,874,692	9.2%
Behavioral Health	21,903,406	21,421,784	(481,622)	-2.2%
Nursing Homes	579,606,680	568,892,157	(10,714,523)	-1.8%
Physicians	492,771,908	504,921,395	12,149,487	2.5%
Dentists	136,303,094	126,660,983	(9,642,111)	-7.1%
Mid-Level Practitioner	3,418,029	2,991,916	(426,113)	-12.5%
Other Practitioners	38,609,325	31,241,848	(7,367,477)	-19.1%
Home Health	21,020,640	20,417,051	(603,589)	-2.9%
Lab & Radiology	73,539,801	74,828,616	1,288,815	1.8%
Medical Supplies	39,746,187	45,003,559	5,257,372	13.2%
Clinic Services	115,200,225	128,351,085	13,150,860	11.4%
Ambulatory Surgery Center	9,148,841	8,257,790	(891,050)	-9.7%
Prescription Drugs	479,606,461	521,810,213	42,203,752	8.8%
Miscellaneous	325,454	335,311	9,857	3.0%
ICF-MR Private	60,635,132	61,437,301	802,169	1.3%
Transportation	69,649,355	72,857,772	3,208,418	4.6%
Medicare Buy-in	136,514,983	134,646,837	(1,868,146)	-1.4%
Medicare clawback payment	78,014,633	85,364,027	7,349,394	9.4%
SHOPP - Supplemental Hosp Offset Pymt.	454,602,431	443,932,712	(10,669,719)	-2.3%
Money Follows the Person - Enhanced	1,022,695	701,638	(321,057)	-31.4%
Health Management Program (HMP)	-	9,977,280	9,977,280	-
Electronic Health Records Incentive Pymts	39,788,361	39,788,361		0.0%
Non-Title XIX Medical	89,382	89,382	-	0.0%
TOTAL OHCA MEDICAL PROGRAM	3,804,257,959	3,881,261,442	77,003,483	2.0%
Insure Oklahoma - Premium Assistance				
Employer Sponsored Insurance - ESI	49,330,255	49,003,662	(226 502)	-0.7%
Individual Plan - IP	49,330,235	49,003,002 36,849,551	(326,593) (11,182,389)	-0.7%
TOTAL INSURE OKLAHOMA PROGRAM	97,362,195	85,853,212	(11,508,982)	-11.8%
	01,002,100	00,000,212	(11,000,002)	111070
OHCA Administration			400 000	0.00/
Operations	51,117,767	51,548,159	430,393	0.8%
Contracts	46,875,000	43,294,653	(3,580,347)	-7.6%
Insure Oklahoma Admin	3,878,647	3,717,785	(160,862)	-4.1%
Information Services	89,022,676	74,352,850	(14,669,827)	-16.5%
Grant Mgmt	3,313,312	3,131,444	(181,868)	-5.5%
TOTAL OHCA ADMIN	194,207,402	176,044,891	(18,162,511)	-9.4%
TOTAL OHCA PROGRAMS	4,095,827,556	4,143,159,545	47,331,989	1.2%
Other State Agency (OSA) Programs				
Department of Human Services (OKDHS)	609,583,188	619,609,855	10,026,667	1.6%
Oklahoma State Dept of Health (OSDH)	24,352,464	18,811,132	(5,541,331)	-22.8%
The Office of Juvenile Affairs (OJA)	8,782,414	8,802,467	20,053	0.2%
University Hospitals (Medical Education Pymnts)	302,727,735	311,444,713	8,716,978	2.9%
Physician Manpower Training Commission	5,363,127	5,829,093	465,966	8.7%
Department of Mental Health (DMHSAS)	375,923,824	417,184,875	41,261,051	11.0%
Department of Education (DOE)	6,500,584	6,778,341	277,758	4.3%
OSU Supplemental / DRG	9,000,000	9,000,000	-	0.0%
Non-Indian Payments	7,573,527	2,114,414	(5,459,113)	-72.1%
Department of Corrections (DOC)	2,704,671	2,275,212	(429,459)	-15.9%
JD McCarty	7,475,687	7,037,520	(438,167)	0.0%
OSA Non-Title XIX	101,659,710	101,659,710	-	0.0%
TOTAL OSA PROGRAMS	1,461,646,930	1,510,547,334	48,900,404	3.3%
TOTAL MEDICAID PROGRAM	5,557,474,486	5,653,706,879	96,232,393	1.7%

OKLAHOMA HEALTH CARE AUTHORITY

FY-16 BUDGET WORK PROGRAM

Summary by Program Expenditure

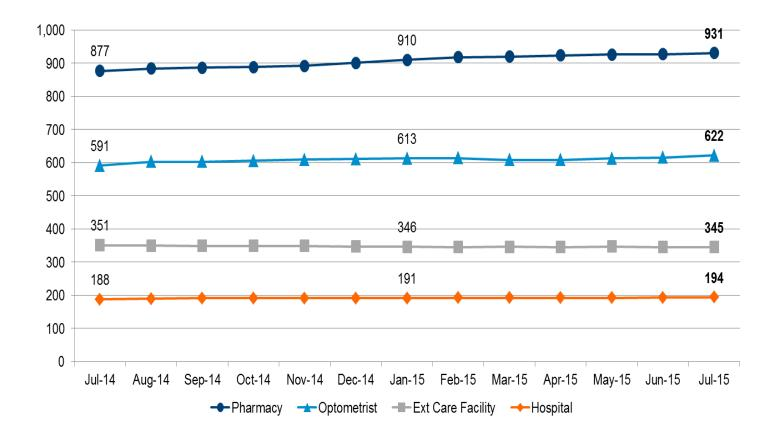
Description				%
Description	FY-15	FY-16	Inc / (Dec)	Change
REVENUES				
Federal - program	3,152,564,968	3,210,409,221	57,844,253	1.8%
Federal - admin	128,170,767	111,009,126	(17,161,641)	-13.4%
Drug Rebates	230,190,583	249,309,999	19,119,416	8.3%
Medical Refunds	45,226,096	46,760,276	1,534,180	3.4%
NF Quality of Care Fee	77,471,006	77,232,726	(238,280)	-0.3%
OSA Refunds & Reimbursements	621,226,529	649,633,032	28,406,503	4.6%
Tobacco Tax	82,605,660	84,113,882	1,508,223	1.8%
Insurance Premiums	3,373,357	2,030,244	(1,343,113)	-39.8%
Misc Revenue	132,668	109,894	(22,775)	-17.2%
Prior Year Carryover	61,017,360	47,016,727	(14,000,634)	-22.9%
Other Grants	2,844,621	2,929,417	84,796	3.0%
Hospital Provider Fee (SHOPP bill)	199,600,356	202,101,821	2,501,465	1.3%
Insure Oklahoma Fund 245 - Transfer	-	25,000,000	25,000,000	-
State Appropriated	953,050,514	946,050,513	(7,000,001)	-0.7%
TOTAL REVENUES	5,557,474,487	5,653,706,879	96,232,392	1.7%

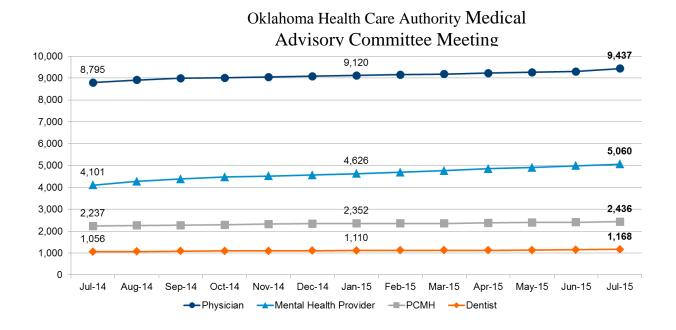
Oklhahoma Health Care Authority Medical Advisory Committee Meeting SoonerCare Operations Report

OHCA Board Meeting September 2015 (July 2015 Data)

SOONERCARE ENROLLMENT/EXPENDITURES								
	Deliver	y System	Enrollment July 2015	Children July 2015	Adults July 2015	Enrollment Change	Total Expenditures July 2015	PMPM July 2015
	rCare Choice Il Home	Patient-Centered	549,267	451,401	97,866	1,105	\$165,793,335	
	Lower Cost	(Children/Parents; Other)	504,525	436,835	67,690	1,367	\$117,254,624	\$232
	Higher Cost	(Aged, Blind or Disabled; TEFRA; BCC)	44,742	14,566	30,176	-262	\$48,538,712	\$1,085
Soone	rCare Traditio	onal	238,344	92,448	145,896	1,494	\$206,179,109	
	Lower Cost	(Children/Parents; Other)	127,783	87,391	40,392	1,460	\$50,788,142	\$397
	Higher Cost	(Aged, Blind or Disabled; TEFRA; BCC & HCBS Waiver)	110,561	5,057	105,504	34	\$155,390,967	\$1,405
Soone	rPlan		41,950	3,204	38,746	273	\$456,083	\$11
Insure	Oklahoma		17,327	490	16,837	-284	\$5,969,685	
	Employer-Sp	oonsored Insurance	13,165	319	12,846	-130	\$3,721,319	\$283
	Individual Pla	an	4,162	171	3,991	-154	\$2,248,366	\$540
TOTAL			846,888	547,543	299,345	2,588	\$378,398,213	

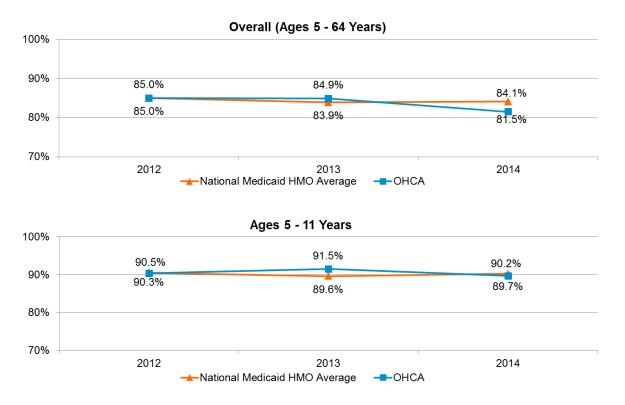
Enrollment totals include all members enrolled during the report month. Members may not have expenditure data. Children are members aged 0 - 20 or for Insure Oklahoma enrolled as Students or Dependents.



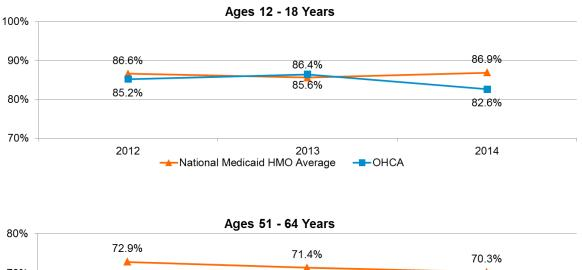


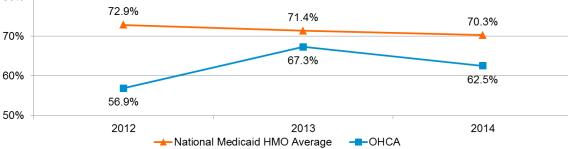
HEDIS QUALITY MEASURE - APPROPRIATE MEDICATIONS FOR THE TREATMENT OF ASTHMA

The percentage of members 5–64 years of age during the measurement year who were identified as having persistent asthma and were appropriately prescribed medication during the measurement year. Members were identified as having persistent asthma based on ER, inpatient and outpatient visits with diagnosis of asthma. Members with COPD, emphysema, obstructive chronic bronchitis, cystic fibrosis or acute respiratory failure were excluded.



Oklahoma Health Care Authority Medical Advisory Committee Meeting





Population Care Management August 2015

Marlene Asmussen	Director
Carolyn Reconnu-	Assistant Director
Shoffner	
Rachel Jones	Administrative Assistant
Ashley Johnson	Administrative Assistant
Cindi Bryan	Program Education Manager
Courtney Mixer	Senior ENC, Care Coordination
Cynthia Ruiz	Research Analyst



Case Management Unit

MARIA GUTIERREZ SUPERVISOR			
Michelle Junkersfeld	Senior ENC		
Pat Belcher	ENC		
Christine Timsah	ENC		
Mary Meyer	ENC		
Loan Tran (Naki Coleman GALT)	Social Services Coordinator		
Allison Latham	Social Services Coordinator		
Melissa Szeto	Social Services Coordinator		

PAM JACKSON SUPERVISOR

Cecelia Hendrix	Senior ENC – Long Term care
Renee Davis	Senior ENC
Kimberly Lawson	ENC
SaMora Johnson	ENC
Carrie Croft	ENC
Susie Miles	ENC
Cherica Rosales	ENC

CHERYL MOORE SUPERVISOR		
Felicia Johnson	Senior ENC	
Ivonna Mims	ENC	
Sheila Paz	ENC	
Melina Evard	ENC	
LaKeysha Nisely- Olguin	ENC	
VACANT	ENC	

REBEKAH GOSSETT SUPERVISOR

Brenda Turner	Senior ENC
Sarah Bias	ENC
Jennifer Dodd	ENC
Heather Brewer	ENC
Janet Brown	ENC
Colette Carballo (8/17)	ENC

JENNIFER LAIZURE SUPERVISOR		
Tina Largent	Senior ENC	
Diane Dixon	ENC	
Lynette Lord	ENC	
Mika Beaulieu	ENC	
Linda Howe(.5)	ENC	
Mackenzie Whitmire (.5)	ENC	
Veronica Giggers	ENC	

Our mission is to responsibly purchase state and federallyfunded health care in the most efficient and comprehensive manner possible; to analyze and recommend strategies for optimizing the accessibility and quality of health care; and, to cultivate relationships to improve the health outcomes of Oklahomans.

Chronic Care Services



CHRONIC CARE UNIT DENISE EASTER SUPERVISOR		
Carrie Edwards	Senior ENC	
Tim Harriet	ENC	
Lisa Thompson	ENC	
Michael Birkenholz	ENC	
Patricia Johnson	ENC	

HEALTH MANAGEMENT PROGRAM DELLA GREGG MANAGER		
Karen Osborne	Senior Nurse Analyst	
Sammie Fraijo	Senior Research Analyst	
VACANT	HMP Specialist	

Oklahoma State Department of Health



Oklahoma State Innovation Model (OSIM)

OSIM Status Update for OHCA Medical Advisory Committee September 17, 2015

- State Innovation Model (SIM): The SIM Grant is awarded through the Centers for Medicare and Medicaid Services (CMS) to select states for the development of state-led, multi-payer health care service delivery and payment models that creates a value-based health system.
- **Triple Aim**: This framework was developed by the Institute for Healthcare Improvement and describes an approach to **optimizing health system performance**.



• Oklahoma SIM (OSIM) Project: Oklahoma was awarded \$2,000,000 for a SIM Model Design Grant. The grant period runs from February 2015 to January 2016. By January 2016, the OSIM Project Team will use subject matter expertise and stakeholder input to develop a detailed proposal for state-wide health system transformation: the State Health System Innovation Plan (SHSIP).

- **The Oklahoma Health Improvement Plan (OHIP)**: The OHIP is a public & private coalition that began in 2008 to develop a comprehensive state health improvement plan. The OHIP Coalition applied collectively for the SIM grant.
- **Health Care Transformation:** A key goal of the OHIP is to implement innovative and evidencebased strategies that accelerate and reinforce the health care triple aim and transform the current health system into a more sustainable and value-based model.
- To accomplish the goal of health care transformation, OHIP is divided into four workgroups:
 - <u>Health Finance:</u> Vice-Chair Dr. Joseph Cunningham, (Blue Cross Blue Shield) Chief Medical Officer and Vice-President
 - <u>Health Efficiency & Effectiveness:</u> Vice-Chair Rebecca Pasternik-Ikard, (OHCA) Deputy State Medicaid Director
 - <u>Health Information Technology:</u> Vice-Chair Bo Reese, (OMES) State Chief Information Officer and Vice-Chair Dr. David Kendrick, (OU College of Medicine) Chair of Medical Informatics
 - <u>Health Workforce:</u> Vice-Chair Deidre Myers, (Oklahoma Office of Workforce Development) Deputy Secretary of Workforce Development

- Health Care Transformation is necessary to address poor health outcomes and unsustainable health care costs in Oklahoma.
 - Prevalence rates for OSIM Flagship issues:

Health Issue	U.S.	Oklahoma	Grade
Obesity	29.4%	33.0%	D
Diabetes	9.7%	11.5%	D
Smoking	19.0%	21.1%	D
Hypertension	31.4%	37.5%	N/A

- Health Care Transformation is necessary to address poor health outcomes and unsustainable health care costs in Oklahoma.
 - Health Care Costs:

Health Issue	Commercial PMPY	Medicare PMPY	Medicaid PMPY
Average Cost	\$4,041	\$11,530	\$4,257
Obesity	\$13,832	\$23,945	N/A
Diabetes	\$15,342	\$18,669	\$15,224
Hypertension	\$11,763	\$14,704	\$14,199
COPD	\$19,408	\$21,527	\$17,227
Asthma	\$9,193	\$42,933	\$7,068
Lung Cancer	\$89,617	\$23,754	\$19,227



U.S. State Employee Health Plan Spending

Impacts of Health Care Cost on Businesses: The cost of health insurance has 43% less profit available become a leading budget driver for for general business employers of all growth sizes and in all sectors 39% Held off on salary increases for employees 22% Held off on hiring **Health insurance** In 2012, \$865B was new employees costs have become a spent to insure 169M significant portion of people through 12% Reduced employee states' overall health employer-sponsored care spending, insurance; employers benefits second only to contributed 73% Medicaid 3% Reduced workforce/laid off employees (Source: Oklahoma **Business Heath and** In 2013, states and Wellness Survey, 2014) In 2013, the average their employees per-employee, perspent \$30.7B to month premium for insure 2.7M employee coverage of households, a slight employees and uptick in spending dependents was from 2011-2012 \$959

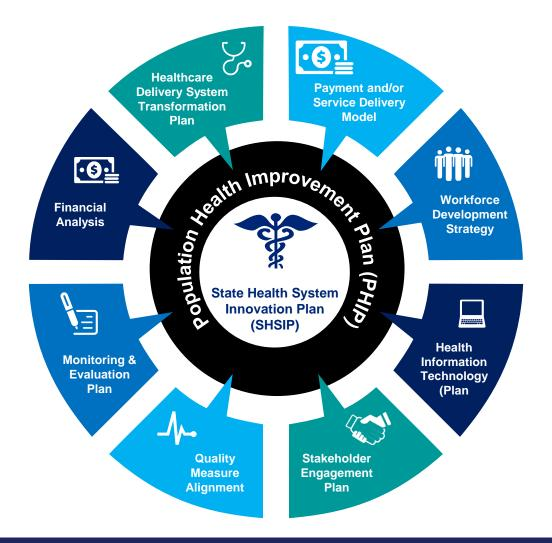
OSIM State Health System Innovation Plan (SHSIP) Overview

The SHSIP is the primary deliverable from the OSIM initiative and will seek to achieve the Triple Aim by:

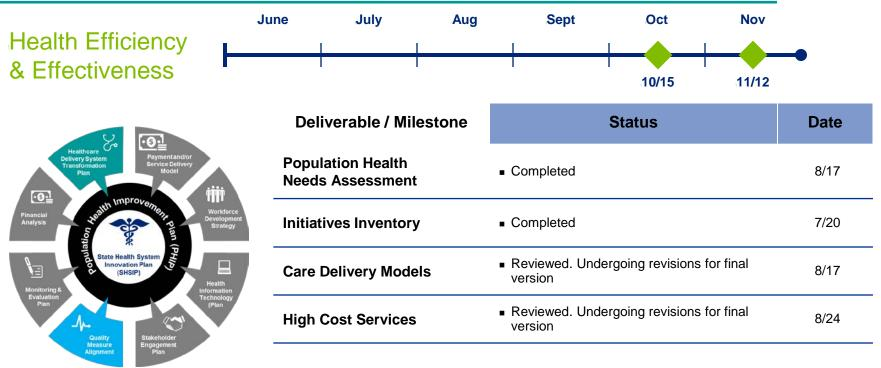
- Addressing how both public and private payers can support providers to provide better care and improve populations health while reducing cost
- Evaluating the potential impact of payment and health care delivery models on health outcomes and costs
- Describing a plan to implement the necessary infrastructure to support health care transformation
- Determining strategies to address health disparities and social determinants of health

OSIM State Health System Innovation Plan (SHSIP) Overview

The SHSIP is the primary deliverable from the OSIM initiative



OSIM Workgroup Update: Health Efficiency & Effectiveness



Key Findings

Population Health Needs Assessment

- Chronic disease affects all populations within the state, albeit at somewhat varying degrees
- 37.5% of adults in Oklahoma have hypertension, the 9th highest rate nationally
- Oklahoma is the 6th most obese state in the nation
- Diabetes, hypertension, obesity, physical activity and nutrition, and tobacco use are risk factors associated with heart disease and cancer—the leading causes of death in Oklahoma

Initiative Inventory

- The most common initiatives found in Oklahoma are concentrated on improving behavioral health
- 90% of initiatives have a project length of less than 5 years; 45% of the those initiatives are for 1 year



OSIM Workgroup Update: Health Workforce



Key Findings

Provider Organizations and Provider Landscapes

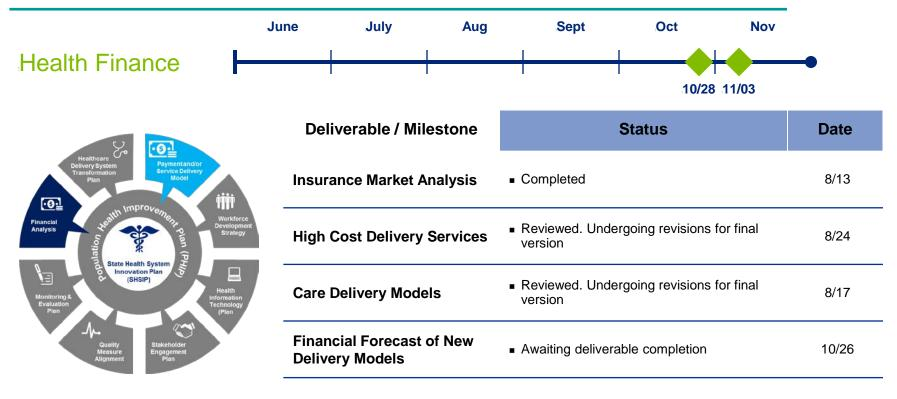
- Major landscape overview inventoried the number various provider types in Oklahoma
 - Physicians: 7,839, Nurses: 47,167, Physician Assistants: 1,193, Dentists: 1,756, Psychologists: 571
- Significant urban vs rural disparities in provider to population ratios for dentists and psychologists
 - Urban: 57% Dentists, Psychologists: 56%

Workforce Gap Analysis

- Although precision of measurement is lacking, it is evident that there is a severe shortage of primary care providers
- Workforce data must be improved to accurately depict the shortage and need



OSIM Workgroup Update: Health Finance



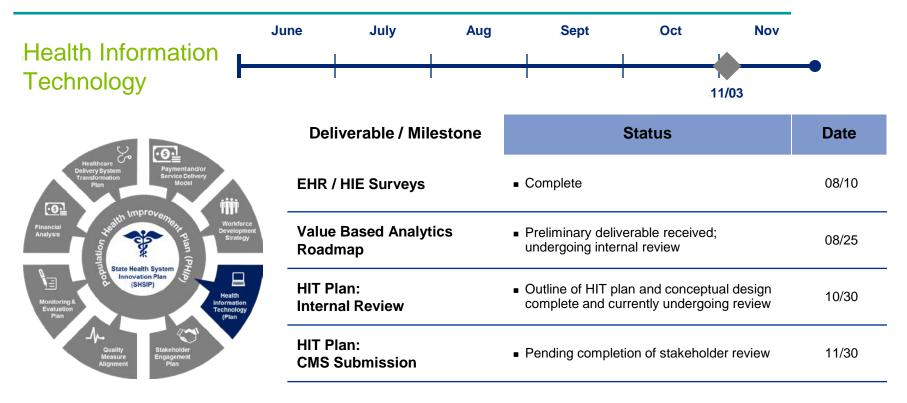
Key Findings

Oklahoma Insurance Market Analysis

- Reduction in the number of uninsured Oklahomans in 2014
- Rise in premium amounts on the FFM are expected for 2016, could impact uptake
- OSDH can engage 80% of the insured market by including the top six carriers
 - Medicaid, Medicare, EGID, and public programs
 - With 25% of the covered lives insured through other self-funded employer sponsored health plans, it will also be imperative to engage these businesses to achieve the goal of engaging 80% of the insured market



OSIM Workgroup Update: Health Information Technology



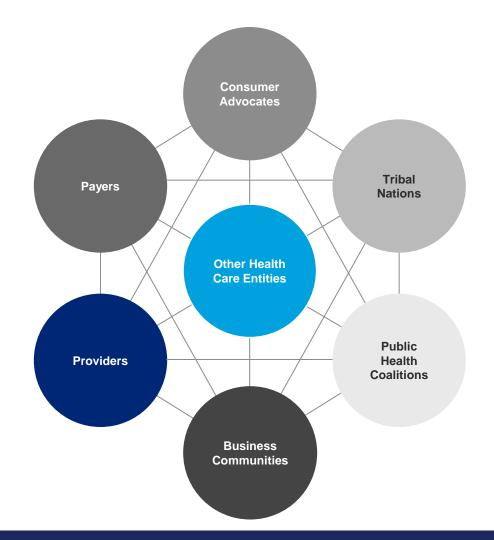
Key Findings

Electronic Health Record / Health Information Exchange Surveys

- Electronic health record (EHR) penetration is fairly strong in urban Oklahoma, but weaker in rural areas
- Financial limitation is still the number one reason for not adopting HIT technology
- Two predominant health information exchanges (HIE) have similar coverage and structures
- 3 different paths to interoperability within the state are suggested
 - Network of exchanges, select an existing HIE, state sponsored HIE

OSIM Stakeholder Groups Across Oklahoma

The OSIM project will engage Oklahoma stakeholders across the health care spectrum, including businesses, consumers, and tribal nations.



OSIM Model Proposals – Conceptual Design Tenets

The OSIM team has identified several key tenets for potential model adoption

Broaden the Definition of Patient-Centric

- Expand from an integrated clinical view of patients to include social determinants of health and associated ameliorative elements
 - Integrate mental health into primary care
 - Develop stronger relationships with social workers and community resources

Integrate the Frontline of Care Delivery

- Ensure that various aspects of patient care are integrated and managed collectively, rather than in an isolated fashion
 - Leverage a "Care Navigator" role
 - Enhance and expand use of health information technology
- Emphasize the expansion of practicing at the top of the clinical license

Drive Alignment through Public / Private Partnership

- Engage with external stakeholders to align quality metrics from OSIM
 - Foster buy-in from private payers
 - Work with Medicare to synchronize evaluative metrics
- Avoid developing innovative efforts that work just for state-sponsored programs – Medicaid and EGID

OSIM Model Proposals – Draft Models

Patient Centered Medical Home

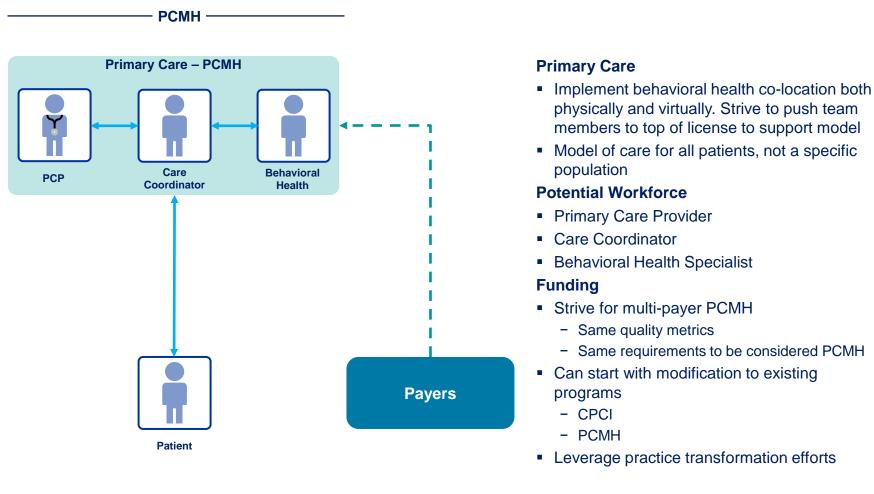
Care Coordination Organization

Accountable Care Organization

Patient Centered Medical Home

Function	 Primary care services Behavioral health services Chronic condition management Coordination of care across the medical neighborhood Preventive care Risk stratify patients for care management
Issues Addressed	 Care Coordination Behavioral Health Integration Quality Measure alignment Strive for multi-payer PCMH
Supporting Infrastructure	 Comprehensive Primary Care Initiative Work with Medicare Medicaid PCMH Leverage existing practice transformation efforts (e.g. Healthy Hearts for Oklahoma)

Patient Centered Medical Home



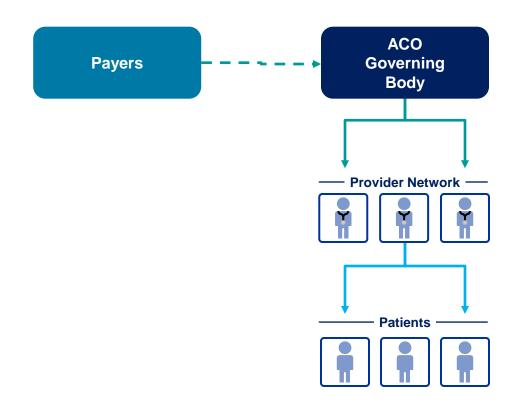
- Care / Service Coordination

Accountable Care Organizations

Function	 Assumes financial responsibility for total care of patients Integrated care: primary care, specialty care, acute care Coordinates the care within ACO medical neighborhood Responds to social / environmental needs of patients
lssues Addressed	 Care Coordination Integration of Behavioral Health Social Determinants of Health
Supporting Infrastructure	 Oklahoma has several large integrated systems already operating, or moving to operate, within this system Can align with Medicare ACO contracts to create synergy

Accountable Care Organizations

This model links social services and supports with clinical care delivery to provide essential, nonmedical and medical supports through an accountable care organization (ACO) structure



Care / Service Delivery - Payment

ACO Governing Body

- Governing body to oversee providers, coordinate payment structures with providers within ACO
- Monitor and report on quality measures
- Not regionally defined

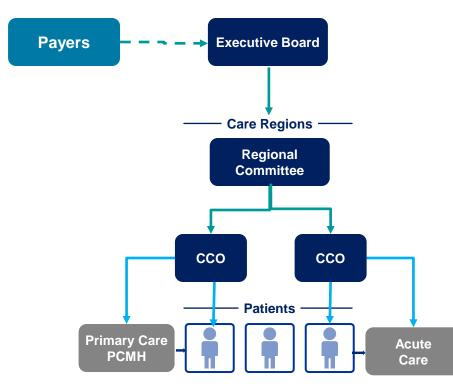
Provider Network

- Responsible for managing the rates of utilization of services as well as quality and availability
- This model will include two levels of providers:
 - Accountable Providers: Operate within ACO as part of integrated network. Share in risk and reward.
 - Supporting Providers: Operate outside of ACO, but share in services and contract out expertise. Do not share in risk and reward.
 - The ACO will determine who will be the team lead

Care Coordination Organization

Function	 For Patients: Social/Environmental Care Coordination Support Transitions of Care Patient Navigator For Providers: Practice Facilitation Health IT Resource Care Coordination Co-op Quality Measure Reporting Co-op 		
Issues Addressed	 Social Determinants of Health Care Coordination Supports Provider and Reduces Provider Burden Responds to barriers to compliance 		
Supporting Infrastructure	 Public Health Community health and social services providers Community health coalitions 		

Care Coordination Organization



Executive Board

- Support Regional CCO's from multi-payer pool
- HIT Infrastructure / resource
- Utilize an public/private governance

Regional Committee

- Responsible for reporting for the region and the CCOs
- Supports Community Care Organizations

CCO

- Transitions of care
- Reports data/analytics to providers
- Social resource hub/ patient navigation
- Link to primary care and hospitals through reporting and support services
- Provide practice enhancement
- Provide care coordination
- Organization is responsive to all patients

Care / Service Delivery - Payment

Overview of Feedback for: Patient Centered Medical Home

Pro

Integrating behavioral health within primary care was felt to be critical to success

Would not need extensive health IT to be successful

Telehealth could be important asset to this model for co-location

Infrastructure to build upon

Con

Tie to social determinants is not strong enough to be effective

Team needs to expand to be able to address social determinants

Workforce is currently not available

Health IT infrastructure is currently not available

Overview of Feedback for: Accountable Care Organization

Pro

Would be able to address all aspects of a patients health needs

Creates opportunity for potential savings

Workforce is available in urban areas

Con

Potential to limit patient choice

Not feasible in rural areas

Felt that it was politically unfeasible because it might be too much centralization

Would need a strong value based insurance design

Overview of Feedback for: Care Coordination Organization

Pro

Direct link to social determinants was felt to have most impact on population health

Felt this could be scalable in rural and urban environments

There were many strong resources within the community already to aid this model

- Public health
- Health Access Networks
- Community health and social services providers
- Community health coalition

Con

Link to providers must be strengthened

Health IT infrastructure would need to be enhanced

Structure could be viewed as confusing and education would be necessary

Workforce would need consistent training and standards that are not currently in place

Model Feedback Overview: Summary

Model needs to address urban and rural scalability: Can be addressed through the timed rollout of model

- Workforce
- Infrastructure
- Capability/Support

Patient choice needs to be acknowledged

• how it will or will not change

The tie between social determinants and clinical health needs to be direct

Telehealth will be vitally important to augment the existing workforce

Health IT infrastructure was thought to be the first roadblock to success of any model presented

Perception of state control needs to be addressed

• who is running these organizations

Need diversified workforce for any model to be successful

• Community health workers came up in more than one group

Model Summary Continued

Summary

Enhance/Expand PCMH to support a robust primary care environment

- Multi Payer
- Integrate behavioral Health
- Align with CPCI

Create a CCO like organization that has direct tie to primary and acute care to address links of clinical and social determinants

- Tie could be through the reporting of quality measures
- Would have community of practice payment strategy
- Would have primary care payment strategy
 - Ex: CPCI

Questions?

OKLAHOMA STATE DEPARTMENT OF HEALTH · CREATING A STATE OF HEALTH · WWW.HEALTH.OK.GOV

Sooner Care Care Oklahoma Health Care Authority Population Care Management Your Helping Hands

Population Care Management (PCM) is comprised of three distinct work units: Case Management, the SoonerCare Health Management Program (HMP) and the Chronic Care Unit (CCU). Together these units coordinate and facilitate the delivery of health care to our members through the most appropriate resources, providers and facilities within the scope of the SoonerCare program.

The enhanced benefits of PCM offer patient and provider more ways to help control complex conditions and improve quality of life. PCM is provided at no cost to our SoonerCare members or providers.

What We Do - Going the Extra Mile Case Management Unit

SoonerCare Case Management works with members identified through various programs or those who are in need of episodic or event-based health care (e.g. breast and cervical cancer patients or members with special needs). This includes a variety of obstetrical and pediatric services, as well as out-of-state care coordination, long-term care waivers reviews



and complex case management.

- At-Risk Obstetrical Case Management
- High-Risk Obstetrical Case Management
- Fetal Infant Mortality Reduction Case Management for mothers and babies in targeted high-risk counties)
- At-Risk Newborn Case Management
- Synagis Outreach
- Private Duty Nursing
- Oklahoma Cares Program
- ER Utilization Case Management
- Social Service Coordination

For complete services: www.okhca.org/PCM.



SoonerCare HMP

The SoonerCare HMP provides practice-based, chronic disease-focused supports to both members and primary care providers (PCPs). Nurses, known as Health Coaches, work with members <u>at select</u> <u>primary care practice sites</u> to improve health outcomes. They are trained in motivational interviewing, have case management experience and work directly with the patient. In addition, specially-trained practice facilitators work to improve the quality of practice-based processes related to caring for persons with chronic illness. Please visit http://www.okhca.org/PCM-HMP to learn more.



Chronic Care Unit

In the CCU, nurses provide telephonic case management to high-risk and at-risk members with chronic conditions - members whose PCP is not aligned with an in-office health coach. CCU works to assess and address the health status, health literacy, behavioral health and prescription drug utilization of our



members through care coordination, self-management principles and behavior modification techniques.

Care for chronic conditions includes, but is not limited to, management of: diabetes, hypertension, cardiac disease, asthma, hemophilia, sickle cell anemia and hepatitis C.

Contact Us How to Make a Referral

Health care providers, family members and other care coordinators may request Care Management services for SoonerCare members between 8 a.m. and 5 p.m. weekdays by calling **405-522-7650 (local) or 877-252-6002 (toll-free)**. Services may also be requested by filling out the Care Management Referral form on our website at **www.okhca.org/PCM**.



This publication, printed by the Oklahoma Health Care Authority as authorized by Title VI and Title VII of the 1964 Civil Rights Act and the Rehabilitation Act of 1973 1,000 copies have been prepared and distributed at a cost of \$500.00. Copies have been deposited with the Publications Clearinghouse of the Oklahoma Department of Libraries. [74 O.S.2001 § 3105 (C)] Order additional copies on the OHCA website www.okhca.org.

Oklahoma Health Care Authority Medical Advisory Committee Meeting **ABD Undate**



ABD CARE COORDINATION RFI PRESENTATION TO OHCA BOARD

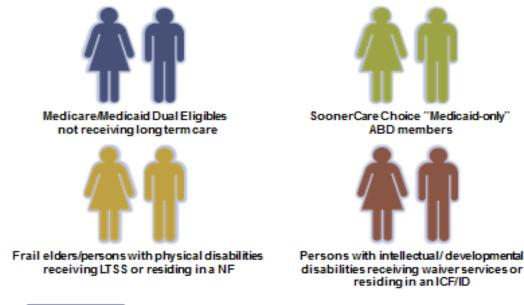
THE PACIFIC HEALTH POLICY GROUP SEPTEMBER 10, 2015

HB 1566

"The Oklahoma Health Care Authority shall initiate requests for proposals for care coordination models for aged, blind and disabled persons. Care coordination models for members receiving institutional care shall be phased in two (2) years after the initial enrollment period of a care coordination program."

z

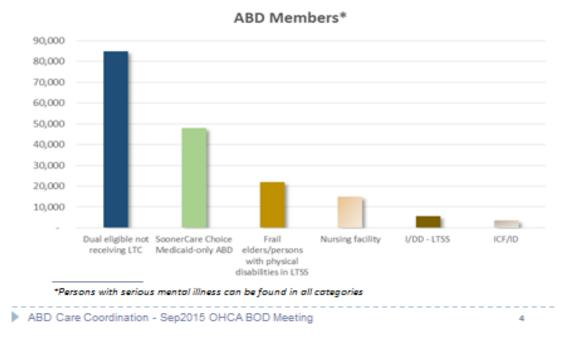




*Persons with serious mental illness can be found in all categories

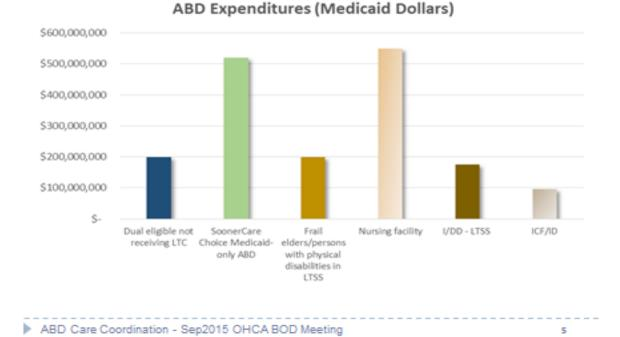
ABD Care Coordination - Sep2015 OHCA BOD Meeting

WHO ARE OUR ABD MEMBERS?



MAC ABD Care Coordination RFI

WHERE ARE MEDICAID DOLLARS SPENT?



ABD CARE COORDINATION RFI

- The OHCA issued an RFI in June seeking recommendations for ABD care coordination models
- Twenty-two (22) organizations submitted written responses, indicating strong interest
- All 22 also presented their recommendations in August and answered questions from the OHCA and stakeholders
- The written responses and audio recordings of the presentations are/will be posted to the OHCA ABD care coordination web page

ABD Care Coordination - Sep2015 OHCA BOD Meeting

RFI - WHO RESPONDED, BY MODEL?

Capitated (Risk) Plan/Insurer	Managed Fee-for-Service/ Administrative Service Organization
 Aetna Medicaid Administrators, LLC AmeriHealth Caritas Amerigroup Corporation Blue Cross Blue Shield of Oklahoma Centene Corporation GlobalHealth Holdings, LLC Magellan Healthcare, Inc. Meridian Healthcare, Inc. United Healthcare Community & State WellCare Health Plans, Inc. 	 Maximus, Inc. Optum Telligen Local, Community-Based Regional Provider McAlester Regional Health Center Patient Care Network of Oklahoma Valir PACE Foundation

ABD Care Coordination - Sep2015 OHCA BOD Meeting

RFI - WHO RESPONDED, BY MODEL?

Dental	Other		
DentaQuest	 Care Management Technologies, Inc. 		
MCNA Insurance Company	 Oklahoma Superior Select, Inc. (D-SNP) Res-Care Oklahoma, Inc. (LTC) 		

```
ABD Care Coordination - Sep2015 OHCA BOD Meeting
```

8

RFI – ALL SECTIONS

- A. Recommended service delivery model (discussed)
- B. Populations to be served
- C. Covered services and benefits
- D. Provider network
- E. Provider payment structure
- F. State payment structure
- G. Anticipated savings
- H. Anticipated impact on quality/health outcomes
- Timelines
- J. Market considerations
- K. Approach to integration with Medicare

ABD Care Coordination - Sep2015 OHCA BOD Meeting

RFI - COMMON THEMES - MEMBERS

- Most proposals addressed both adults and children
- Aside from the local, community-based regional providers, most proposed serving members statewide
- Most endorsed mandatory enrollment of both dual eligible and Medicaid-onlyABD members, including members receiving LTC and members with SMI (i.e., everyone)
- All acknowledged in their planning that residents of LTC institutions will be enrolled two years after other groups
- In addition, several recommended a phased approach, with persons with I/DD to be enrolled after others

ABD Care Coordination - Sep2015 OHCA BOD Meeting

10

RFI – COMMON THEMES - SERVICES

The capitated proposals generally included all services

- Acute medical (hospital, physician, pharmacy etc.)
- ► **LTSS** (in-home supports, social supports etc.)
- Behavioral health
- Most respondents specifically urged that behavioral health be integrated with physical health and not "carved out"
- At the same time, there was a general recognition of the importance of existing initiatives (e.g., Patient Centered Medical Homes, Health Homes and CPCI), and the need to address them within the model

ABD Care Coordination - Sep2015 OHCA BOD Meeting

RFI – COMMON THEMES - SAVINGS

- Most respondents declined to offer system wide savings projections for their proposed model(s), although a minority did provide specifics
- Plans with national LTC experience cautioned against assuming significant early savings for this population; savings accrue over time through "rebalancing" of community and institutional care
- Note:Oklahoma already has made progress in rebalancing and it was not clear whether the plans took this into account
- Health plans also cautioned against assuming significant <u>Medicaid</u> savings for dual eligible members not in LTC, as most of their services are paid for by Medicare (no State dollars)
- Overall, savings assumptions were modest in percentage terms, though still significant in absolute dollars

ABD Care Coordination - Sep2015 OHCA BOD Meeting

12

RFI – COMMON THEMES - SAVINGS

Respondent	Populations	Average 5- year % Savings*	Year I Dollar Savings (millions)	Five-Year Savings (millions)
Statewide Capitated MCO Model				
Plan A	All	3.8%	\$277	\$660
Plan B	All	3.0%	\$30	\$450
Plan C	All	1.4%	\$17	\$185
Plan D	All	N/A	Break even	N/A
Provider Model (Sub-state)				
Provider Group A	ABD non-LTC	3.4%	\$2	\$19
Provider Group B	All but I/DD	N/A	<\$1	\$2

*PHPG_used RFI_response data to calculate five-year savings percentages for some_respondents

ABD Care Coordination - Sep2015 OHCA BOD Meeting

RFI - COMMONTHEMES - OUTCOMES

- Organizations offering detailed savings projections discussed the anticipated impact on service utilization:
 - Reductions in hospital admissions, readmissions and lengths-of-stay
 - Reductions in emergency room and outpatient hospital visits
 - Improvement in medication adherence
- Most respondents endorsed the OHCA's priority benchmarks for measuring quality and outcomes, but did not provide detailed projections of the impact of their proposed model(s)
- Many respondents offered suggestions for additional benchmarks against which to measure the impact of coordinated care (some of these are measured and reported today by the OHCA)
- However, only a few offered suggestions targeted at nontraditional services, such as UTSS for frail elders, persons with physical disabilities and persons with I/DD

ABD Care Coordination - Sep2015 OHCA BOD Meeting

14

RFI – ADDITIONAL BENCHMARK EXAMPLES

Population/Service	Suggested Additional Benchmarks		
Chronic Medical Conditions	 COPD in older adults readmission rate CHF readmission rate Uncontrolled diabetes admission rate Hospitalization due to pressure ulcers 		
Behavioral Health	 Follow-up after hospitalization for mental illness Anti-depressant medication management Incidence of behavioral health issues observed during home visit (LTSS population) 		
General - LTSS	 Community transitions Extended community tenure Self-direction Improvement in activities of daily living (e.g., dressing) 		
I/DD - LTSS	 Supported employment and continued employment 		

ABD Care Coordination - Sep2015 OHCA BOD Meeting

RFI – COMMON THEMES - IMPLEMENTATION

- Respondents considered 2017 to be feasible for implementation
- At the same time, they outlined significant readiness activities to be performed, particularly for the capitated model. These include (but are not limited to):
 - Stakeholder outreach to understand the State at the community level (non-OK plans)
 - Network development and contracting, induding LTSS
 - Care management infrastructure development
 - > Hiring and training of member service and other support staff
- State readiness activities also must occur alongside contractor activities. For example:
 - > Reorganization/training to address new oversight responsibilities
 - Development of member enrollment infrastructure and process
 - Information system/data sharing
- Several respondents recommended implementing in stages, for example:
 - Phasing-in by population or geographic region
 - > Allowing for voluntary enrollment temporarily before converting to mandatory

ABD Care Coordination - Sep2015 OHCA BOD Meeting

16

NEXT STEPS

- Monthly OKC stakeholder meetings will continue
- Regional stakeholder meetings will be scheduled for late September and early October
- PHPG consultants available to meet directly with stakeholders, upon request (some meetings already being scheduled)
- Written comments welcome
- October OKC stakeholder meeting will further define the model(s) in advance of work starting on the RFP – stakeholder input will be crucial to this process

ABD Care Coordination - Sep2015 OHCA BOD Meeting

Oklahoma Health Care Authority Medical Advisory Committee Meeting

Informational Item

September 2015 MAC Proposed State Plan Amendment and/or Rate Change Summaries

Information Only

OHCA has prepared this document to give members of the MAC a preview of proposed rate and state plan revisions, as applicable. This document is for informational purposes only.

Conflict free case management—Department of Human Services policy is being revised to comply with federal regulation. The proposed changes adhere to the CMS conflict free case management requirements and changes adhere to Home and Community Based settings requirements for Medicaid Assisted Living Programs that are directly related to the Assisted Living Service Option in ADvantage program.