# OKLAHOMA HEALTH CARE AUTHORITY REGULARLY SCHEDULED BOARD MEETING

July 12, 2012 at 1:00 P.M.
Comanche County Memorial Hospital
Oakwood Conference Rooms 1, 2 & 3
3201 West Gore Blvd.
Lawton, Oklahoma

#### AGENDA

#### Items to be presented by Lyle Roggow, Chairman

- 1. Call to Order / Determination of Quorum
- 2. Action Item Approval of June 14, 2012 OHCA Board Minutes
- 3. Discussion Item Reports to the Board by Board Committees
  - a) Audit/Finance Committee Member Miller
  - b) Strategic Planning Committee Vice Chairman Armstrong

#### Item to be presented by Mike Fogarty, Chief Executive Officer

- 4. Discussion Item Chief Executive Officer's Report
  - a) Financial Update Gloria Hinkle, Director of General Accounting
  - b) Medicaid Director's Update Garth Splinter, State Medicaid Director

#### Item to be presented by Howard Pallotta, Director of Legal Services

5. Announcements of Conflicts of Interest Panel Recommendations for all action items regarding this board meeting.

## Item to be presented by Juarez McCann, Chief Budget Officer

6. Action Item – Consideration and Approval of the State Fiscal Year 2013 Budget Work Program.

# <u>Item to be presented by Howard Pallotta- Analysis of Supreme Court Decision in Department</u> of Health and Human Services v. Florida

7. Discussion Item- Discussion of Decision by U.S. Supreme Court, Rationale by Court and Impacts on Medicaid Program.

# <u>Item to be presented by Cindy Roberts, Chairperson of State Plan Amendment Rate</u> <u>Committee</u>

8. Action Item – Consideration and Vote to amend the following actions taken by the Board in May, 2012.

# a) Regular Nursing Facilities

- Consideration and Vote to Raise the Quality Of Care Fee authorized under 56 Oklahoma Statutes 2002 (B) from \$6.70 to \$9.79 per patient day effective <del>July 1 September 1,</del> November 1, 2012.
- 2. Consideration and vote to Raise the Base Rate for Regular Nursing Facilities from \$103.20 per patient, per day to \$ 106.29 per patient, per day effective July 1 September 1, 2012.
- 3. Consideration and Vote to Raise the pool amount of monies available for portions of the rate payment from \$102,318,569 to \$147,230,204 effective July 1 September 1, 2012.

## b) Regular Intermediate Care Facilities for the Mentally Retarded

- Consideration and Vote to Raise the Quality of Care Fee authorized under 56 Oklahoma Statutes § 2001 from \$6.16 to \$6.96 per patient day effective <del>July 1 September</del> November 1, 2012.
- Consideration and Vote to Raise the Base Rate for Intermediate Care Facilities for the Mentally Retarded from \$117.76 per patient, per day to \$120.03 per patient, per day effective July 1 September 1, 2012.

#### c) Acute (16 Bed-or-Less) Intermediate Care Facilities for the Mentally Retarded

- Consideration and Vote to Raise the Quality of Care Fee authorized under 56 Oklahoma Statutes section 2001 from \$7.94 to \$8.93 per patient day effective <del>July 1 September</del> November 1, 2012.
- 2. Consideration and Vote to Raise the Base Rate for the Acute (16 Bed or Less) Intermediate Care Facilities for the Mentally Retarded from \$151.65 per patient per day to \$154.47 per patient, per day effective July 1 September 1, 2012.

## d) Rate for Nursing Facility Patients diagnosed with Acquired Immune Deficiency Syndrome

1. Consideration and Vote to Raise the rate for nursing facility patients diagnosed with Acquired Immune Deficiency Syndrome from \$182.22 per patient per day to \$192.50 per patient per day effective July 1 September 1, 2012.

# e) Rate for End Stage Renal Disease (ESRD) Payment

 Consideration and Vote to approve a change in methodology for the payment of renal dialysis centers for End Stage Renal Disease (ESRD) from a composite rate method to a prospective payment system.

# Item to be presented by Beth VanHorn, Director of Legal Operations

9. Action Item - Consideration and Vote for Authorization to Expend Funds to Procure an Independent Validation and Verification Vendor.

## Item to be presented by Chairman Roggow

- 10. Discussion Item Proposed Executive Session as Recommended by the Director of Legal Services and Authorized by the Open Meetings Act, 25 Oklahoma Statutes § 307(B) (1), (4) and (7)
  - a) Discussion of Pending Litigation and Claims
  - b) Evaluation of C.E.O by Board
  - c) Discussion of Potential Claims
- 11. Action Item Election of Oklahoma Health Care Authority 2013 Board Officers
- 12. New Business
- 13. ADJOURNMENT

NEXT BOARD MEETING OHCA Board Retreat August 22-24, 2012 Hyatt Regency Tulsa 100 East Second Street Tulsa, OK 74103

# MINUTES OF A REGULARLY SCHEDULED BOARD MEETING OF THE HEALTH CARE AUTHORITY BOARD

June 14, 2012 Held at the Autry Technology Center Enid, Oklahoma

Manner and Time of Notice of Meeting: A statutorily required public meeting notice was placed on the front door of the Oklahoma Health Care Authority on June 13, 2012, 10:30 a.m. Advance public meeting notice is provided to the Oklahoma Secretary of State. In addition to the posting of the statutory public notice, the agency placed its agenda on its website on June 13, 2012, 12:30 p.m.

Pursuant to a roll call of the members, a quorum was declared to be present, and Chairman Roggow called the meeting to order at 1:05 p.m.

BOARD MEMBERS PRESENT: Chairman Roggow, Vice-Chairman Armstrong,

Member Miller, Member Robison, Member McFall,

Member McVay, Member Bryant

## **OTHERS PRESENT:**

#### OTHERS PRESENT:

Lisa Simmons, Sooner Success Melinda Snowden, OHCA Theresa Sharp, Oklahoma Family Network Nichole Burland, OHCA Pan Buckley, Youth & Family Services of NCO Kimrey McGinnis, OHCA Samantha Galloway, OKDHS Jennifer King, OHCA Shirley Russell, OKDHS Erin Gilley, OHCA Josh Cook, HP Michelle Stathan, ODMHSAS Don Henderson, Integris Bass Baptist Will Widman, HP Dr. Simon, MAC - NW Peds Janet Cordell, Health Planning Mike Ogle, MAC, OSU-CHS Paul Keenan, OHCA Debbie Spaeth - Quest MHSA & OPBHAC Sean Byrne, United Way of Enid Mark Ferghtner, DUR Board Jimmy Johnson, Life EMS Carolyn Pickard, Metro Health Commission Becky Moore, OAHCP

# DISCUSSION AND POSSIBLE VOTE ON APPROVAL OF BOARD MINUTES OF THE REGULARLY SCHEDULED BOARD MEETING HELD MAY 10, 2012.

The Board routinely reviews and approves a synopsis of all its meetings. The full-length recordings of the meetings of the Board are retained at the Board Offices and may be reviewed upon written request.

<u>MOTION:</u> Vice-Chairman Armstrong moved for approval of

the May 10, 2012 board minutes as published.

Member McFall seconded.

FOR THE MOTION: Chairman Roggow, Member Miller, Member

Robison, Member Bryant

ABSTAINED: Member McVay

#### ITEM 3 / REPORTS TO THE BOARD BY BOARD COMMITTEES

#### Audit/Finance Committee

Member Miller reported that the Audit/Finance Committee did not meet.

#### Personnel Committee

Member McVay reported that the Personnel Committee met and were updated by management on performance of employees and stated that they continue to be very dedicated and do a great job.

#### Legislative Committee

Member McFall reported that the Legislative Committee met and Mr. Gomez, Deputy Chief Executive Officer would present the update.

#### ITEM 4 / CHIEF EXECUTIVE OFFICER'S REPORT

Mike Fogarty, Chief Executive Officer

Mr. Fogarty mentioned the OHCA All-Star luncheon took place on May 31<sup>st</sup> where the All-Stars were recognized. He stated that it is an annual event for the agency to get together and celebrate the work that they accomplish. Pictures and a video were shown of the event.

He introduced Dr. Paul Keenan, who is retiring from OHCA. Dr. Keenan gave a farewell speech.

#### **4a. FINANCIAL UPDATE**

Carrie Evans, Chief Financial Officer

Ms. Evans reported that the agency is \$33 million under budget for April and it is a \$ .4 decrease from the previous month. She stated that we ran under budget in Medicaid by \$5 million however we did book tobacco settlement funds and did not receive all that were appropriated. We were appropriated \$18.1 million and received \$4.8 million short of that, so the variance stayed flat even though we did go under budget. She reported that we continue to run under budget in Administration. Ms. Evans foresees that we will stay flat or continue to remain under budget. For a detailed financial report, see Item 4a of the June 14, 2012 board packet.

#### 4b. MEDICAID DIRECTOR'S UPDATE

Garth Splinter, State Medicaid Director

Dr. Splinter reviewed the Medicaid Director's Report and noted a small growth net of 77 for a total of 795,000 members and continue to be about 2/3 medical homes and 1/3 in the traditional program. The Insure Oklahoma program is down slightly but still over 32,000 members. The cost figures are about the same. The OLL dual eligible enrollees are at 108,000 and nursing home members being 15,700 with the average per month cost of \$3,200. Dr. Splinter stated that the provider total is almost 40,000 and in-state being 29,000 and almost all categories shows an increase of ten percent over the average from the year before. Electronic Health Records had 59 payments with a total of 1.7 million for May and 1,354 payments with just over \$79 million paid since inception. He discussed the next part of that is the Meaningful Use program that pays for software and hardware for practices and they are required to show transmittal of information. He stated that he and Mr. Fogarty did a site visit at the OU Physicians Clinic where our patients are seen and felt confident in sending our members there.

Dr. Splinter noted that Dr. Sylvia Lopez will be taking Dr. Keenan's position at OHCA. For more detailed information, see Item 4b in the board packet.

#### Melody Anthony, Provider Services Director

Mrs. Anthony discussed the Comprehensive Primary Care Initiative, a four-year multi-payer initiative aiming to strengthen primary care practices' critical role in promoting health, improving care, and reducing overall health care costs. She stated that we applied as a state but they gave us a region of 25 counties in greater Tulsa. Mrs. Anthony said that they had to negotiate an MOU with the Innovation Center that said we would be willing to participate with three payers: Blue Cross and Blue Shield of Oklahoma, Community Care and CMS and beginning tomorrow primary care practices within the designated 25 counties, can start the online application process to be evaluated for selection to participate. She noted that there is strict criteria on how the practice will be selected: they have to have a least 150 Medicare fee for service members in their practice, have a total of 60% of their revenue at the practice from a combination of the four payer, be actively engaged in the electronic health record initiative and have to be able to meet meaningful use. For more detailed information, see Item 4b in the board packet.

#### **4c. LEGISLATIVE UPDATE**

Nico Gomez, Deputy Chief Executive Officer

Mr. Gomez stated that the second session of the 53<sup>rd</sup> Legislature adjourned May 25<sup>th</sup>.

The appropriation bill passed, House Bill 3149, which Nico stated is very important because it's what keeps our programs running on a daily basis. House Bill 3150 is the behavioral health services transfer of \$118 million from OHCA to DMHSAS. We are having weekly meetings with DMH to agree on a MOU. Senate Bill 1975, appropriates to OHCA \$833 million from the General Revenue Fund; \$3,080,000 to implement provisions of the Oklahoma Hospital Residency Training Program Act; \$46,500,000 from Special Cash Fund; \$23,500,000 from the Health Employee and Economy Improvement Act (HEEIA); \$18,250,000 from the Tobacco Settlement Fund and \$8,500,000 from the Special Cash Fund for replacement of FY-12 tobacco settlement funds. OHCA submitted two agency request bills. House Bill 2273 authorized OHCA to pay for professional expenses for OHCA's CEO and Physicians and also permitted prior authorizations for Hepatitis C and HIV prescriptions. In the end, this bill was not heard in committee. Senate Bill 1161 authorized OHCA for every \$100 million expended in state and federal funds to employ one program integrity auditor and not be included in our FTE limits. This bill failed deadline early in session. House Bill 3058 created the Oklahoma Hospital Residency Training Program and Senate Bill 1280 redirects \$3 million from OHCA to the Oklahoma State University Medical Authority Disbursing Fund to help pay for this program and Nico stated he will be working more on this in the summer. Senate Bill 1386 is a bill that the AG's office was supporting and talks about referring for cases and has been standard operating procedures for the Agency. House Bill 2270 amends the statute requiring the Nursing Home Quality of Care Fee to be increased to the federally allowed level for homes that are not licensed as continuum of care facilities as of January 1, 2012. House Bill 2241 will change the way we promulgate rules and it was vetoed. There are two bills that are and extension of the IT consolidation efforts; House Bill 2939 and House Bill 2197. For more detailed information, see Item 4c in the board packet.

# ITEM 5 / ANNOUNCEMENTS OF CONFLICTS OF INTEREST PANEL RECOMMENDATIONS FOR ALL ACTION ITEMS

Howard Pallotta, General Counsel

Mr. Pallotta stated that there were no conflicts.

# ITEM 6 / CONSIDERATION AND VOTE OF AGENCY RECOMMENDED RULEMAKING PURSUANT TO ARTICLE I OF THE ADMINISTRATIVE PROCEDURES ACT

Cindy Roberts, Deputy Chief Executive Officer

AMENDING Agency rules at OAC 317:30-5-482 and 40-5-110 to provide an exception for members of the Homeward Bound Waiver receiving Habilitation Training Specialist (HTS) services. The rule revision will allow the HTS to provide more than 40 hours of service per week, when the HTS resides in the same home as the member. The rule revision is promulgated as the result of a lawsuit filed on behalf of class members of the Homeward Bound waiver. (Reference APA WF # 12-01 A & B)

MOTION: Member Miller moved for approval of Item 6 as

presented. Member McFall seconded.

FOR THE MOTION: Member Bryant, Member Armstrong, Member

Robison, Chairman Roggow, Member McVay

#### ITEM 7 / OHCA TEAM DAY PRESENTATION

Paul Gibson, Performance and Reporting Supervisor

Mr. Gibson stated that Team Day is an annual event hosted by OPM in conjunction with Public Service Recognition Week and is an opportunity to share the outcome of projects and to be seen by the public, state agency officials and members of the legislature in the Capitol rotunda. He noted that the projects are evaluated based on uniqueness or originality, use of quality processes, methods or tools and measurable results. He stated that OHCA staff presented 10 projects; 6 projects were considered for Governor's Commendation for Excellence and 4 projects presented booth-only. For more detailed information, see item 7 in the board packet.

# ITEM 8 / PROPOSED EXECUTIVE SESSION AS RECOMMENDED BY THE DIRECTOR OF LEGAL SERVICES AND AUTHORIZED BY THE OPEN MEETINGS ACT, 25 OKLAHOMA STATUTES §307(B) (1), (4) AND (7)

Howard Pallotta, General Counsel

Director of Legal Services advised that there was a need for Executive Session for this Board meeting.

Discussion Item – Proposed Executive Session as Recommended by the Director of Legal Services and Authorized by the Open Meetings Act, 25 Oklahoma Statutes § 307(B) (1), (4) and (7)

- a) Status of Pending Litigation
- b) Potential Federal and State Law Claims

#### 9 / NEW BUSINESS

Chairman Roggow reported that there was no new business.

# 10 / ADJOURNMENT

MOTION:	Member McFall moved for adjournment. Member Bryant seconded.
FOR THE MOTION:	Member Miller, Chairman Roggow, Vice-Chairman Armstrong, Member McVay, Member Robison

Meeting adjourned at 3:08 p.m., 6/14/2012

NEXT BOARD MEETING
July 12, 2012
Comanche County Memorial Hospital
3201 West Gore Blvd
Lawton, OK 73505

Lindsey Bateman Board Secretary	
Minutes Approved:	
Initials:	



# **FINANCIAL REPORT**

For the Eleven Months Ended May 31, 2012 Submitted to the CEO & Board July 12, 2012

- Revenues for OHCA through May, accounting for receivables, were \$3,552,856,455 or (.3%) under budget.
- Expenditures for OHCA, accounting for encumbrances, were \$3,243,578,316 or 1.4% under budget.
- The state dollar budget variance through May is \$37,617,570 positive.
- The budget variance is primarily attributable to the following (in millions):

Expenditures:	
Medicaid Program Variance	10.9
Administration	7.8
Revenues:	
Tobacco Settlement Funds	4.8
Taxes and Fees	4.6
Drug Rebate	5.2
Overpayments/Settlements	4.3
Total FY 12 Variance	\$ 37.6

## **ATTACHMENTS**

Summary of Revenue and Expenditures: OHCA	
Medicaid Program Expenditures by Source of Funds	2
Other State Agencies Medicaid Payments	3
Fund 230: Quality of Care Fund Summary	4
Fund 245: Health Employee and Economy Act Revolving Fund	5
Fund 250: Belle Maxine Hilliard Breast and Cervical Cancer	
Treatment Revolving Fund	6

# **OKLAHOMA HEALTH CARE AUTHORITY**

# Summary of Revenues & Expenditures: OHCA Fiscal Year 2012, For the Eleven Months Ended May 31, 2012

DEVENUES	FY12	FY12		Variance	% Over/
REVENUES State Appropriations	Budget YTD \$ 840,522,477	Actual YTD \$ 835,711,056	\$	Variance (4,811,421)	(Under) (0.6)%
Federal Funds	1,990,646,354	1,954,897,259	Ψ	(35,749,095)	(1.8)%
Tobacco Tax Collections	50,262,839	54,836,268		4,573,429	9.1%
Quality of Care Collections	46,464,586	46,464,586		4,373,429	0.0%
•				-	0.0%
Prior Year Carryover Federal Deferral - Interest	55,003,490	55,003,490		-	
	370,920	370,920		-	0.0%
Drug Rebates	155,885,784	170,369,598		14,483,814	9.3%
Medical Refunds	36,988,301	48,433,450		11,445,149	30.9%
SHOPP	372,565,711	372,565,711		-	0.0%
Other Revenues	13,730,482	14,204,117		473,635	3.4%
TOTAL REVENUES	\$ 3,562,440,944	\$ 3,552,856,455	\$	(9,584,489)	(0.3)%
	FY12	FY12			% (Over)/
EXPENDITURES	Budget YTD	Actual YTD		Variance	<b>Ú</b> nder ´
ADMINISTRATION - OPERATING	\$ 39,939,559	\$ 35,843,953	\$	4,095,606	10.3%
ADMINISTRATION - CONTRACTS	\$ 105,652,264			11,443,722	10.8%
MEDICAID PROGRAMS					
Managed Care:					
SoonerCare Choice	29,838,849	28,781,859		1,056,990	3.5%
Acute Fee for Service Payments:					
Hospital Services	845,752,340	805,228,795		40,523,545	4.8%
Behavioral Health	290,980,205	316,192,397		(25,212,191)	(8.7)%
Physicians	414,418,130	415,582,064		(1,163,934)	(0.3)%
Dentists	135,026,850	133,728,633		1,298,217	1.0%
Other Practitioners	67,189,493	67,805,568		(616,076)	(0.9)%
Home Health Care	20,519,156	19,274,691		1,244,466	6.1%
Lab & Radiology	50,638,821	50,096,286		542,535	1.1%
<b>0,</b>				•	
Medical Supplies	45,151,746	45,202,871		(51,125)	(0.1)%
Ambulatory Clinics	83,359,884	78,261,179		5,098,705	6.1%
Prescription Drugs	351,786,650	355,499,738		(3,713,088)	(1.1)%
Miscellaneous Medical Payments OHCA TFC	30,866,849	31,201,770		(334,921)	(1.1)% 0.0%
Other Daymenter					
Other Payments:	AEO EGO 004	AE4 040 04E		(470 454)	(0.4)0/
Nursing Facilities	450,569,861	451,042,015		(472,154)	(0.1)%
ICF-MR Private	54,693,172	52,582,785		2,110,387	3.9%
Medicare Buy-In	136,279,521	125,583,516		10,696,005	7.8%
Transportation	25,841,851	25,376,950		464,901	1.8%
EHR-Incentive Payments	43,354,295	43,354,295		-	0.0%
Part D Phase-In Contribution	68,831,497	68,730,409		101,088	0.1%
Total OHCA Medical Programs	3,145,099,170	3,113,525,821		31,573,348	1.0%
OHCA Non-Title XIX Medical Payments	89,382	-		89,382	0.0%
TOTAL OHCA	\$ 3,290,780,375	\$ 3,243,578,316	\$	47,202,058	1.4%
REVENUES OVER/(UNDER) EXPENDITURES	\$ 271,660,569	\$ 309,278,139	\$	37,617,570	

## SoonerCare Programs

## May 2012 Data for July 2012 Board Meeting

#### SOONERCARE ENROLLMENT/EXPENDITURES

Delivery System	Monthly Enrollment Average SFY2011	Enrollment May 2012	Total Expenditures May 2012	Average Dollars Per Member Per Month May 2012
SoonerCare Choice Patient-Centered Medical Home	449,392	476,800	\$159,449,776	
Lower Cost (Children/Parents; Other)		432,394	\$114,529,387	\$265
Higher Cost (Aged, Blind or Disabled; TEFRA; BCC)		44,406	\$44,920,389	\$1,012
SoonerCare Traditional	239,274	244,932	\$202,838,254	
Lower Cost (Children/Parents; Other)		137,252	\$52,413,281	\$382
Higher Cost (Aged, Blind or Disabled; TEFRA; BCC & HCBS Waiver)		107,680	\$150,424,973	\$1,397
SoonerPlan	31,082	44,699	\$966,790	\$22
Insure Oklahoma	32,181	30,615	\$10,792,975	
Employer-Sponsored Insurance	19,095	17,030	\$4,599,738	\$270
Individual Plan	13,085	13,585	\$6,193,236	\$456
TOTAL	751,928	797,046	\$374,047,794	

The enrollment totals above include all members enrolled during the report month; therefore, some members may not have expenditure data. Custody expenditures are excluded. Non-member specific expenditures of \$40,517,899 are excluded.

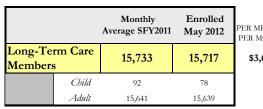
Net Enrollee Count Change from Previous Month Total	1,600
Previous Month Total	

|--|

#### Opportunities for Living Life (OLL) (subset of data above)

Qualifying Group	Age Group	Enrollment
Aged/Blind/Disabled Aged/Blind/Disabled	Child Adult	19,111 131,753
Other	Child	173
Other	Adult	20,713
PACE	Adult	101
TEFRA	Child	429
Living Choice	Adult	93
OLL Enrollment		172,373

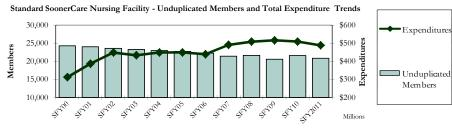
Medicare and SoonerCare	Monthly Average SFY2011	Enrolled May 2012
Dual Enrollees	103,906	108,199



SFY2011 Long-Term Care
PER MEMBER
PER MONTH
\$3,693

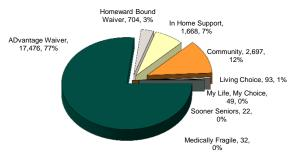
Statewide LTC
Occupancy Rate - 71.0%
SoonerCare funded LTC
Bed Days 68.2%

Data as of October 2011



 $Data \ as \ of \ Aug. \ 8, 2011. \ Figures \ do \ not \ include \ intermediate \ care \ facilities \ for \ the \ mentally \ retarded \ (ICF/MR)$ 

#### Waiver Enrollment Breakdown Percent



**ADvantage Waiver** - Serves frail elderly individuals age 65 or older and adults age 21 and older with physical disabilities who would otherwise require placement in a nursing facility.

<u>Community</u> - serves individuals 3 years of age and older who have intellectual disabilities and certain persons with related conditions who would otherwise require placement in an intermediate care facility for the mentally retarded/intellectually disabled (ICF/MR).

Homeward Bound Waiver - Designed to serve the needs of individuals with intellectual disabilities or "related conditions" who are also members of the Plaintiff Class in Homeward Bound et al. v. The Hissom Memorial Center, et al, who would otherwise qualify for placement in an ICF/MR.

<u>In Home Support</u> - Serves the needs of individuals 3 years of age and older with intellectual disabilities who would otherwise require placement in an ICF/MR.

<u>Living Choice</u> - Promotes community living for people of all ages who have disabilities or long-term illnesses.

<u>Medically Fragile</u> - This program serves qualifying individuals who meet hospital or skilled nursing facility level of care.

My Life, My Choice - This program is for adults with physical disabilities who transitioned to the community under the Living Choice program.

Sooner Seniors - This program is for adults 65 and older with long term illnesses who transitioned to community-based services in the Living Choice program.

# SoonerCare Programs

#### SOONERCARE CONTRACTED PROVIDER INFORMATION

Provid	der Counts	Monthly Average SFY2011	Enrolled May 2012
Total Pr	oviders	29,026	40,289
	In-State Out-of-State	20,585 8,442	29,597 10,692

Program	% of Capacity Used
SoonerCare Choice	38%
SoonerCare Choice I/T/U	14%
Insure Oklahoma IP	3%

	In-S	tate	Totals		
Select Provider Type Counts	Monthly Average SFY2011*	Enrolled May 2012**	Monthly Average SFY2011	Enrolled May 2012	
Physician	6,489	7,795	11,777	14,323	
Pharmacy	901	883	1,230	1,173	
Mental Health Provider***	935	4,662	982	4,723	
Dentist	798	1,033	901	1,188	
Hospital	187	197	739	1,005	
Optometrist	N/A	556	534	592	
Extended Care Facility	392	370	392	370	

<sup>\*</sup>The In-State Monthly Averages above were recalculated due to a change in the original methodology.

Total Primary Care Providers	4,461	4,863	6,467	6,814
Patient-Centered Medical Home	1,476	1,827	1,502	1,857

Including Physicians, Physician Assistants and Advance Nurse Practitioners.

#### ELECTRONIC HEALTH RECORDS (EHR) INCENTIVE STATISTICS

The Electronic Health Records Incentive Program is a federal program that offers major financial support to assist certain providers to adopt (acquire and install), implement (train staff, deploy tools, exchange data), upgrade (expand functionality or interoperability) or meaningfully use certified EHR technology.

As Of 6/28/2012	June 2012		Since Inception	
	Number of Payments	Payment Amount	Total Number of Payments	Total Payment Amount
Eligible Professionals	20	\$374,000	1,295	\$27,902,667
Eligible Hospitals	0*	\$0	74	\$51,537,837
Totals	20	\$374,000	1,369	\$79,440,504

\*Current Eligible Hospitals Paid

<sup>\*\*</sup>Items shaded above represent a 10% or more increase (green) or decrease (red) from the previous fiscal year's average.

<sup>\*\*\*</sup>Due to federal regulations, OHCA must have an approved agreement on file for all providers providing care to our members. To meet this requirement OHCA is directly contracting with providers that had previously billed through a group or agency. This contributed to the increase in the provider counts for Mental Health Providers.

# OKLAHOMA HEALTH CARE AUTHORITY

# **FY13 BUDGET WORK PROGRAM**

**Summary by Program Expenditure** 

Description	FY-12	FY-13	Inc / (Dec)	% Change
Medical Program	1 1 12	1110	1110 / (200)	Onlange
Managed Care - Choice	28,887,142	30,841,517	1,954,375	6.8%
Hospitals	925,850,124	951,854,746	26,004,622	2.8%
Behavioral Health	316,056,196	22,860,551	(293,195,645)	-92.8%
Nursing Homes	487,574,085	556,937,597	69,363,512	14.2%
Physicians	449,351,376	463,552,649	14,201,273	3.2%
Dentists	146,649,630	146,649,630	(0)	0.0%
Other Practitioners	72,546,169	75,375,944	2,829,775	3.9%
Home Health	22,206,309	22,432,397	226,088	1.0%
Lab & Radiology	54,970,846	59,992,100	5,021,254	9.1%
Medical Supplies	48,942,350	51,047,838	2,105,488	4.3%
Clinics	90,819,604	93,743,297	2,923,693	3.2%
Prescription Drugs	382,109,025	406,116,914	24,007,889	6.3%
Miscellaneous	33,626,631	1,726,558	(31,900,073)	-94.9%
ICF-MR Private	59,358,483	58,219,396	(1,139,087)	-1.9%
Transportation	28,211,700	60,849,446	32,637,746	115.7%
Medicare Buy-in	149,030,462	131,728,088	(17,302,374)	-11.6%
MMA clawback payment	75,219,620	78,256,064	3,036,444	4.0%
SHOPP - Supplemental Hosp Offset Pymt.	343,000,000	343,840,610	840,610	0.2%
HIT Grant Incentive Payments	73,854,823	72,702,373	(1,152,450)	-1.6%
HAN - Health Access Network	3,300,000	3,300,000	-	0.0%
Non-Title XIX Medical	89,382	89,382	-	0.0%
TOTAL OHCA MEDICAL PROGRAM	3,791,653,957	3,632,117,095	(159,536,862)	-4.2%
OEPIC - Premium Assistance (HIFA)				
Employer Sponsored Insurance - ESI	58,797,620	55,576,498	(3,221,122)	-5.5%
Individual Plan - IP	52,850,549	65,651,723	12,801,174	24.2%
TOTAL O-EPIC PROGRAM	111,648,169	121,228,220	9,580,051	8.6%
OHCA Administration				
Operations	44,177,974	42,428,024	(1,749,950)	-4.0%
Contracts	103,913,731	57,573,091	(46,340,640)	-44.6%
HIFA admin	8,288,503	3,711,407	(4,577,096)	-55.2%
Information Services	-	90,579,586	90,579,586	0.0%
Grant Mgmt	10,432,956	2,405,973	(8,026,983)	-76.9%
TOTAL OHCA ADMIN	166,813,164	196,698,082	29,884,918	17.9%
TOTAL OUGA PROGRAMO	4 070 445 000	2.050.040.007	(400.074.000)	0.00/
TOTAL OHCA PROGRAMS	4,070,115,290	3,950,043,397	(120,071,893)	-3.0%
Other State Agency (OSA) Programs				
DHS	616,826,445	592,924,830	(23,901,615)	-3.9%
ODSH	20,595,099	21,699,075	1,103,976	5.4%
OJA	8,204,395	8,043,174	(161,221)	-2.0%
University Hospitals	324,618,843	291,873,560	(32,745,283)	-10.1%
PMTC	5,529,093	5,529,093	-	0.0%
DMHSAS / Behavioral Health	70,803,189	354,746,873	283,943,684	401.0%
DOE	5,560,780	7,101,970	1,541,190	27.7%
OSU Supplemental / DRG	-,,	9,000,000	9,000,000	0.0%
OSU Residency Program	_	8,548,432	8,548,432	0.0%
Non-Indian Payments	6,151,670	6,398,469	246,799	4.0%
DOC	136,673	723,501	586,828	429.4%
		. = 3,00.	,	

# OKLAHOMA HEALTH CARE AUTHORITY FY13 BUDGET WORK PROGRAM

**Summary by Program Expenditure** 

Description	FY-12	FY-13	Inc / (Dec)	% Change
JD McCarty OSA Non-Title XIX	3,530,139 101,659,710	6,496,210 101,659,710	2,966,071 -	0.0% 0.0%
TOTAL OSA PROGRAMS	1,163,616,036	1,414,744,898	251,128,862	21.6%
TOTAL MEDICAID PROGRAM	5,233,731,326	5,364,788,295	131,056,969	2.5%

# OKLAHOMA HEALTH CARE AUTHORITY FY13 BUDGET WORK PROGRAM

**Summary by Program Expenditure** 

	EV 40	EV 40	. ((5))	%
Description	FY-12	FY-13	Inc / (Dec)	Change
REVENUES				
Federal - program	3,080,689,112	3,100,423,234	19,734,122	0.6%
Federal Stimulus funds (ARRA)	70,866,174	-	(70,866,174)	-100.0%
Federal - admin	100,841,531	131,935,012	31,093,481	30.8%
Drug Rebates	158,801,516	174,376,376	15,574,860	9.8%
Medical Refunds	40,350,874	47,598,826	7,247,952	18.0%
NF Quality of Care Fee	51,175,731	73,566,746	22,391,015	43.8%
OSA Refunds & Reimbursements	500,151,762	592,493,265	92,341,503	18.5%
Tobacco Tax	95,576,605	103,462,058	7,885,453	8.3%
Insurance Premiums	6,342,066	7,178,501	836,435	100.0%
Misc Revenue	3,284,000	84,000	(3,200,000)	-97.4%
Prior Year Carryover	52,767,553	46,347,943	(6,419,610)	-12.2%
Other Grants	6,573,412	2,753,558	(3,819,854)	-58.1%
Hospital Provider Fee (SHOPP bill)	154,091,600	154,085,772	(5,828)	0.0%
OEPIC Transfer	-	23,500,000	23,500,000	0.0%
State Appropriated	912,219,389	906,983,007	(5,236,382)	-0.6%
TOTAL REVENUES	5,233,731,325	5,364,788,296	131,056,971	2.5%

#### **Regular Nursing Facilities**

#### 1. Is this a rate change or a method change?

This is a rate change.

#### 2. <u>Is this change an increase, decrease or no impact?</u>

The change will increase the annual expenditures by an estimated \$60.7 million.

#### 3. Presentation of Issue

The change is made to implement the previously approved Tax Waiver and Plan Changes and implement HB 2270 which unfreezes the Quality of Care (QOC) fee. The net effect will be to raise the QOC Fee from \$6.70 per day to \$9.79 per day and match the additional fee collections through rate increases to providers. This provider group has not had a significant increase since SFY 2008 (in fact a decrease was made in SFY 2010 to balance the budget and meet our constitutional requirements) and this increase will help fill the gap between allowable costs and rates and allow the OHCA to assure the provision of services for this medically fragile and elderly population.

#### 4. <u>Current Methodology/Rate Structure:</u>

The current rate methodology calls for the establishment of a prospective rate which consists of the following four components:

- (A) A Base Rate Component defined as the rate in effect at 06-30-05, or \$103.20 per day.
- (B) A <u>Focus on Excellence (FOE) Component</u> defined by the points earned under this performance program as defined in the state plan. The bonus component paid may be from \$1.00 to \$5.00 per day based on points earned.
- (C) An Other Component which is defined as the per day amount derived from dividing 30% of the pool of funds available after meeting the needs of the Base and FOE Components by the total estimated Medicaid days for the rate period.
- (D) A <u>Direct Care Component</u> which is defined as the per day amount derived from allocating 70% of the pool of funds available after meeting the needs of the Base and FOE Components to the facilities. This component is determined separately and is different for each facility. The method (as approved in the State Plan) allocates the 70% pool funds to each facility (on a per day basis) based on their relative expenditures for direct care.

#### 5. Budget Estimate:

The annual budget will increase by an estimated \$60,610,570 funded by \$21,942,542 state funds coming from the increased QOC Fee collections beginning November 1, 2012 and appropriations for the period of September to October 2012 with and matching Federal funds of \$38,668,028.

#### 6. Estimated impact on access to care:

This change will insure access for this elderly population by paying an appropriate amount for these services.

#### 7. Requested change:

The agency requests approval of a change in the state plan to implement the following:

- Base Rate-to increase the base rate component to include the increase in the QOC fee from \$103.20 per day to \$106.29 per day.
- <u>Pool Amount</u> to increase the pool amount in the state plan for the "Other" and "Direct Care" Components from \$ 102,318,569 to \$147,230,204 to account for the increase in available funds from the increased QOC Fee collections.

SPARC
April 27, 2012
Regular ICF M/R Facilities

#### 1. Is this a rate change or a method change?

This is a rate change.

#### 2. <u>Is this change an increase, decrease or no impact?</u>

The change will increase the annual expenditures by \$506,549.

#### 3. Presentation of Issue

The change is made to implement the previously approved Tax Waiver and Plan Changes and implement HB 2270 which unfreezes the Quality of Care (QOC) fee. The net effect will be to raise the QOC Fee from \$6.16 per day to \$6.96 per day and match the additional fee collections through rate increases to providers. This provider group has not had a significant increase since SFY 2008 (in fact a decrease was made in SFY 2010 to balance the budget and meet our constitutional requirements) and this increase will help fill the gap between allowable costs and rates and allow the OHCA to assure the provision of services for this medically fragile population.

#### 4. Current Methodology/Rate Structure:

The current rate methodology calls for the establishment of a state-wide prospective rate which is based on the reported allowable cost per day.

#### 5. **Budget Estimate**:

The annual budget will increase by an estimated \$506,549 funded by \$183,383 state funds coming from the increased QOC Fee collections beginning November 1, 2012 and appropriations for the period of September to October 2012 with matching Federal funds of \$323,166.

#### 6. Estimated impact on access to care:

This change will help insure access for this fragile population by paying an appropriate amount for these services.

#### 7. Requested change:

The agency requests approval of a change in the state plan to implement the following:

• Base Rate-to increase the base rate by 1.0193% from \$117.76 per day to \$120.03 per day.

## SPARC April 27, 2012

#### Acute (16 Bed-or-Less) ICF M/R Facilities

#### 1. Is this a rate change or a method change?

This is a rate change.

#### 2. <u>Is this change an increase, decrease or no impact?</u>

The change will increase the annual expenditures by an estimated \$706,564.

#### 3. Presentation of Issue

The change is made to implement the previously approved Tax Waiver and Plan Changes and implement HB 2270 which unfreezes the Quality of Care (QOC) fee. The net effect will be to raise the QOC fee from \$7.94 per day to \$8.93 per day and match the additional fee collections through rate increases to providers. This provider group has not had a significant increase since SFY 2008 (in fact a decrease was made in SFY 2010 to balance the budget and meet our constitutional requirements) and this increase will help fill the gap between allowable costs and rates and allow the OHCA to assure the provision of services for this medically fragile population.

#### 4. Current Methodology/Rate Structure:

The current rate methodology calls for the establishment of a state-wide prospective rate which is based on the reported allowable cost per day.

#### 5. <u>Budget Estimate</u>:

The annual budget will increase by an estimated \$706,564 funded by \$255,794 state funds coming from the increased QOC Fee collections beginning November 1, 2012 and appropriations for the period of September to October 2012 with and matching Federal funds of \$450,770.

#### 6. Estimated impact on access to care:

This change will help insure access for this fragile population by paying a more appropriate amount for these services.

#### 7. Requested change:

The agency requests approval of a change in the state plan to implement the following:

• Base Rate-to increase the base rate by 1.0186% from \$151.65 per day to \$154.47 per day.

# SPARC April 27, 2012

#### **Aids Rate for Nursing Facilities**

#### 1. Is this a rate change or a method change?

This is a rate change.

#### 2. Is this change an increase, decrease or no impact?

The change will increase the annual expenditures by an estimated \$115,661.

#### 3. Presentation of Issue

The change is made to implement the previously approved Tax Waiver and Plan Changes and implement HB 2270 which unfreezes the Quality of Care (QOC) fee. The net effect will be to raise the QOC Fee from \$6.70 per day to \$9.79 per day and match the additional fee collections through rate increases to providers. This provider group has not had a significant increase since SFY 2008 (in fact a decrease was made in SFY 2010 to balance the budget and meet our constitutional requirements) and this increase will help fill the gap between allowable costs and rates and allow the OHCA to assure the provision of services for this medically fragile population.

#### 4. <u>Current Methodology/Rate Structure:</u>

The current rate methodology calls for the establishment of a state-wide prospective rate based on reported allowable costs. This facility type also participates in the Focus on Excellence and may earn an additional \$1.00 to \$5.00 depending on performance.

#### 5. **Budget Estimate**:

The annual budget will increase by an estimated \$115,661 funded by \$41,872 state funds coming from the increased QOC Fee collections and matching Federal funds of \$73,789.

#### 6. Estimated impact on access to care:

This change will insure access for this fragile population by paying a more appropriate amount for these services.

#### 7. Requested change:

The agency requests approval of a change in the state plan to implement the following:

• Base Rate-to increase the base rate component by 5.64% from \$182.22 per day to \$192.50 per day.



# STATE OF OKLAHOMA OKLAHOMA HEALTH CARE AUTHORITY

Agenda
Rates & Standards Hearing
June 28, 2012
1:00 pm
Ponca Conference Room

# Rate issues to be addressed:

• End Stage Renal Disease (ESRD) Payment Methodology Change

## Is this a "Rate Change" or a "Method Change"? Method change

# 1b. <u>Is this change an increase, decrease, or no impact?</u> Increase.

## 2. Presentation of issue – Why is change being made?

The Oklahoma Medicaid State Plan states that dialysis visits will be reimbursed at the provider's Medicare composite rate for dialysis services determined by Medicare. Effective January 2011, Medicare changed its reimbursement methodology from the composite rate to an ESRD prospective payment system (ESRD PPS). The Oklahoma Medicaid State Plan states that dialysis visits will be reimbursed at the provider's Medicare composite rate as determined by Medicare. However it is the agency's intent to alter its payment method to match the January 2011 change in Medicare method.

#### 3. Current methodology and/or rate structure.

Currently, the agency pays for dialysis services at the Medicare composite rate which is a payment for complete dialysis treatment, except for a physician's professional services, separately billable lab services, and separately billable drugs.

# 4. New methodology or rate.

The new prospective payment system uses essentially the previous composite rate for services and then bundles lab and drugs into a single site specific payment. The ESRD PPS is a single payment to ESRD facilities that will cover all the resources used in furnishing an outpatient dialysis treatment; the supplies and equipment that administer dialysis, drugs, biological, lab tests, and training and support services. There will be very few separately billable services (only vaccines and blood and blood products are allowed by OHCA policy). Medicare is phasing in the change over four years but also allowing providers to immediately opt in fully if they chose to; OHCA is fully implementing July 1, 2012. Medicare is also making some adjustments to their rate that OHCA is not planning on implementing.

#### Budget estimate.

The budget impact for state fiscal year 2013 is estimated to be approximately \$1,164,200 total dollars; \$419,462 state dollars. This represents increased payments to providers of approximately \$949,805 total dollars; \$342,214 state dollars as well as a loss of drug rebate revenue of approximately \$214,395 total dollars; \$77,247 state dollars.

#### 6. Agency estimated impact on access to care.

There is no expected impact to care. The majority of Oklahoma Medicaid ESRD claims are crossovers and the payment method for crossovers is unchanged. The new ESRD PPS payment method may result in a small increase in payments to service providers, thus no impact on access to care is expected.

#### 7. Rate or Method change in the form of a motion.

The agency requests the State Plan Amendment Rate Committee to approve a method change from the composite rate system to an ESRD PPS for all dialysis providers.

# 8. Effective date of change.

July 1, 2012

#### Submitted to the C.E.O. and Board on July 12, 2012

# AUTHORITY FOR EXPENDITURE OF FUNDS Independent Validation and Verification Services Request for Proposal

#### **BACKGROUND**

OHCA currently has a contract with Cognosante for independent validation and verification (IV&V) services related to enhancements to the Medicaid Management Information System (MMIS). Procurement of an IV&V vendor approved by the Center for Medicaid and Medicare Services (CMS) is one requirement to allow OHCA to qualify for 90% enhanced federal matching funds. The IV&V vendor must be independent, that is, not under the control of or associated with the MMIS contractor (currently HPES). The contract with Cognosante expires on September 30, 2012.

OHCA plans to release a new Request for Proposals (RFP) to obtain a contractor that is technically, managerially, and financially independent of HPES. The contractor will ensure that the software, hardware, system documentation, and technical support provided by HPES meets the OHCA's requirements (validation) and check that the system is well engineered (verification) according to CMS standards and industry best practices.

#### **SCOPE OF WORK**

- Analyze and advise OHCA whether systems enhancements work according to specifications, are efficient, and satisfy system and interface requirements.
- Assess and advise OHCA whether all appropriate business issues have been satisfactorily
  addressed, meet OHCA's current and planned needs, and whether necessary training, policy,
  process, and procedural changes have been defined and implemented.
- Support the CMS Certification process for the system and enhancements by gathering and consolidating critical pieces of information and documentation for CMS reviews or certification visits.

## CONTRACT AMOUNT AND PROCUREMENT METHOD

- Will be awarded through competitive bidding conducted by OHCA
- Contract term is Date of Award through June 30, 2016
- Estimated contract amounts:

0	FY12	\$1,000,000
0	FY13	\$1,235,000
0	FY14	\$1,235,000
0	FY15	\$1,235,000
0	FY16	\$1,235,000

#### RECOMMENDATION

- Board approval to procure the services discussed above
- Board approval is subject to CMS approval